## The Seven Shifts in Practice Required by the Common Core Standards

Steve Johnson
School of Education and Counseling Psychology &
Markkula Center for Applied Ethics
Santa Clara University
sjohnson@scu.edu
ww.scu.edu/character

Sacramento, California May 9, 2013

Eleven Strategies for Daily Adaptation

## The Seven Shifts in Practice Required by the Common Core Standards

Five Reasons the Common Core is

Good News for Court Community Schools

The Importance of Evidence in the Common Core:
Implementing Closer Readings and Logical Arguments

Growing a Vocabulary You Can Use:

Permanent and Portable Words

Text Selection in English and Content Areas: Literature, Documents, and Information

Blended Learning for Character and Literacy in a Digital and Socially Connected Age

Teaching Informational Reading and Writing: Newsworthy Science, Social Studies and Arts

Four Options in CBL for the Common Core: CBL Cycles, Leadership, Independent, and Now

**Eleven Strategies for Daily Adaptation** 

## HUMAN SCIENCE

engaging life science and health with ethics for the high school: choices, changes, and tools for everyday life

## HUMAN SCIENCE

- lessons may be used together to constitute a full science program or as a supplement to the adopted text
- science and health content arranged around relevant ethical topics
- web based using a variety of non-text materials
- focus on changes I can make and habits I can build as a foundation for building ethics

## HUMAN SCIENCE Lesson Plan

## Day 1; Bloated?? Got Gas?? Why?

## **Outcomes for Today**

- 1. The fundamental life processes of plants and animals depend on a variety of chemical reactions that occur in specialized areas of the organisms cells. As a basis for understanding this concept:
- 1B. Students know enzymes are proteins that catalyze biochemical reactions without altering the reaction equilibrium and the actives of enzymes depend on the temperature, ionic conditions and the pH of the surroundings.

## **PREPARE**

1. Background Background knowledge to engage the content

## Why do some people get diarrhea, abdominal pain, and gas when they eat cheese or drink milk?

The reason some people get sick when they each dairy products such as cheese and milk is due to their being lactose intolerant. Lactose intolerance is the inability or insufficient ability to digest lactose, a natural sugar found in milk and milk products. Lactose intolerance is caused by a deficiency of the enzyme lactase, which is produced by the cells lining the small intestine. Lactase breaks down lactose into two simpler forms of sugar called glucose and galactose, which are then absorbed into the bloodstream.

The most common symptoms of lactose intolerance are diarrhea, abdominal pain, bloating, gas, and nausea.

2. Wordwall vocabulary words to teach and add to the Word Wall.

Lactose: A sugar that is made up of two smaller sugars, glucose and galactose.

Lactase: The enzyme that splits lactose into glucose and galactose

Glucose: A type of sugar the body uses for energy

Galactose: A sugar contained in milk. Galactose makes up half of the sugar called

lactose that is found in milk.

# Expanded Version of CBL in the Common Core with

## Document Selections

Common Core State Standards
California and [almost] all states
will use a common set of
standards in English and math by
2014.

The Big Idea:

every student is ready for college or a career at graduation from grade 12.

## Students Who are College and Career Ready in Reading, Writing, Speaking, Listening, and Language

The descriptions that follow are not standards themselves but instead offer a portrait of students who meet the standards set out in this document. As students advance through the grades and master the standards in reading, writing, speaking, listening, and language, they are able to exhibit with increasing fullness and regularity these capacities of the literate individual.

### They demonstrate independence.

Students can, without significant scaffolding, comprehend and evaluate complex texts across a range of types and disciplines, and they can construct effective arguments and convey intricate or multifaceted information. Likewise, students are able independently to discern a speaker's key points, request clarification, and ask relevant questions. They build on others' ideas, articulate their own ideas, and confirm they have been understood. Without prompting, they demonstrate command of standard English and acquire and use a wide-ranging vocabulary. More broadly, they become self-directed learners, effectively seeking out and using resources to assist them, including teachers, peers, and print and digital reference materials.

## They build strong content knowledge.

Students establish a base of knowledge across a wide range of subject matter by engaging with works of quality and substance. They become proficient in new areas through research and study. They read purposefully and listen attentively to gain both general knowledge and discipline-specific expertise. They refine and share their knowledge through writing and speaking.

## They respond to the varying demands of audience, task, purpose, and discipline.

Students adapt their communication in relation to audience, task, purpose, and discipline. They set and adjust purpose for reading, writing, speaking, listening, and language use as warranted by the task. They appreciate nuances, such as how the composition of an audience should affect tone when speaking and how the connotations of words affect meaning. They also know that different disciplines call for different types of evidence (e.g., documentary evidence in history, experimental evidence in science).

## They comprehend as well as critique.

Students are engaged and open-minded—but discerning—readers and listeners. They work diligently to understand precisely what an author or speaker is saying, but they also question an author's or speaker's assumptions and premises and assess the veracity of claims and the soundness of reasoning.

## They value evidence.

Students cite specific evidence when offering an oral or written interpretation of a text. They use relevant evidence when supporting their own points in writing and speaking, making their reasoning clear to the reader or listener, and they constructively evaluate others' use of evidence.

## They use technology and digital media strategically and capably.

Students employ technology thoughtfully to enhance their reading, writing, speaking, listening, and language use. They tailor their searches online to acquire useful information efficiently, and they integrate what they learn using technology with what they learn offline. They are familiar with the strengths and limitations of various technological tools and mediums and can select and use those best suited to their communication goals.

## They come to understand other perspectives and cultures.

Students appreciate that the twenty-first-century classroom and workplace are settings in which people from often widely divergent cultures and who represent diverse experiences and perspectives must learn and work together. Students actively seek to understand other perspectives and cultures through reading and listening, and they are able to communicate effectively with people of varied backgrounds. They evaluate other points of view critically and constructively. Through reading great classic and contemporary works of literature representative of a variety of periods, cultures, and worldviews, students can vicariously inhabit worlds and have experiences much different than their own.

The Big Idea:

grade level reading really is, and each text is justified several ways.

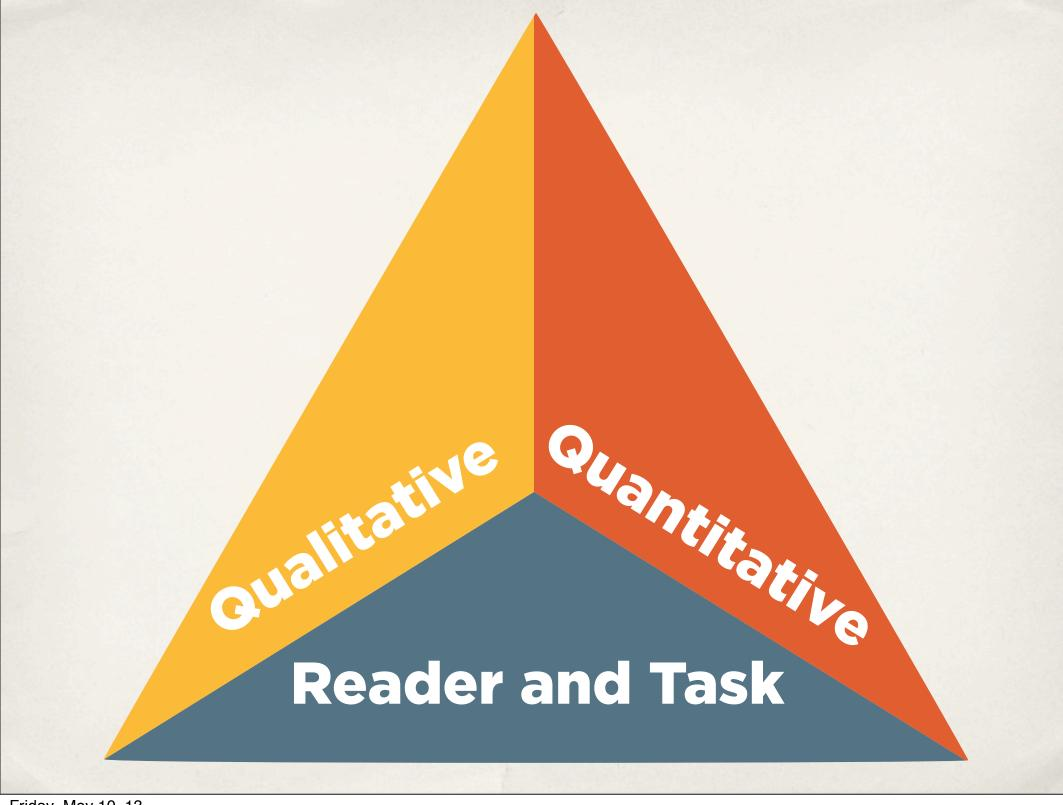


Figure 3: Text Complexity Grade Bands and Associated Lexile Ranges (in Lexiles)

Text Complexity Grade Band in the Standards	Old Lexile Ranges	Lexile Ranges Aligned to CCR expectations
K-1	N/A	N/A
2-3	450-725	450-790
4-5	645-845	770-980
6-8	860-1010	955-1155
9-10	960-1115	1080-1305
11-CCR	1070-1220	1215-1355

## **Qualitative Measures**

### Levels of Meaning

While the apparent aim of the text is to convince readers of the day of the evils of slavery, there are other aims as well; among the latter, not fully revealed in the excerpt, are Douglass's efforts to assert his own manhood (and that of other black men) and to create an extended analogy between his own literal rise to freedom and a spiritual awakening.

### Structure

The *Narrative* uses a fairly simple, explicit, and conventional story structure, with events largely related chronologically by a narrator recounting his past. There are some philosophical discussions that may, to the reader just looking for a story, seem like digressions.

### Language Conventionality and Clarity

Douglass's language is largely clear and meant to be accessible. He does, however, use some figurative language (e.g., juxtaposing literal *bread* with the metaphorical *bread of knowledge*) and literary devices (e.g., personifying *freedom*). There are also some now-archaic and unusual words and phrasings (e.g., *choice documents*).

## Knowledge Demands

The Narrative discusses moderately sophisticated themes. The experiences of slavery Douglass describes are obviously outside students' own experiences, but Douglass renders them vivid. The text is bound by Douglass's authoritative perspective. General background knowledge about slavery and race in mid-nineteenth-century America is helpful, as is knowledge of Christianity, to which Douglass makes frequent reference throughout the excerpt and the work as a whole.

## **Quantitative Measures**

Various readability measures of the *Narrative* are largely in agreement that it is of appropriate complexity for grades 6–8. A Coh-Metrix analysis calls attention to this excerpt's complex syntax and the abstractness of some of the language (e.g., hard-to-define concepts such as *slavery* and *freedom*). Helping to balance out that challenge are the text's storylike structure and the way the text draws clear connections between words and sentences. Readers will still have to make many inferences to interpret and connect the text's central ideas, however.

## **Reader-Task Considerations**

These are to be determined locally with reference to such variables as a student's motivation, knowledge, and experiences as well as purpose and the complexity of the task assigned and the questions posed.

## **Recommended Placement**

Both the qualitative and quantitative measures support the Standards' inclusion of the *Narrative* in the grades 6–8 text complexity band, with the understanding that the text sits at the high end of the range and that it can be reread profitably in later years by more mature students capable of appreciating the deeper messages embedded in the story

The Big Idea: focus on intensively teaching new words you can use many places.

- **Tier One words** are the words of everyday speech usually learned in the early grades, albeit not at the same rate by all children. They are not considered a challenge to the average native speaker, though English language learners of any age will have to attend carefully to them. While Tier One words are important, they are not the focus of this discussion.
- Tier Two words (what the Standards refer to as *general academic* words) are far more likely to appear in written texts than in speech. They appear in all sorts of texts: informational texts (words such as *relative*, *vary*, *formulate*, *specificity*, and *accumulate*), technical texts (*calibrate*, *itemize*, *periphery*), and literary texts (*misfortune*, *dignified*, *faltered*, *unabashedly*). Tier Two words often represent subtle or precise ways to say relatively simple things—*saunter* instead of *walk*, for example. Because Tier Two words are found across many types of texts, they are highly generalizable.
- Tier Three words (what the Standards refer to as domain-specific words) are specific to a domain or field of study (lava, carburetor, legislature, circumference, aorta) and key to understanding a new concept within a text. Because of their specificity and close ties to content knowledge, Tier Three words are far more common in informational texts than in literature. Recognized as new and "hard" words for most readers (particularly student readers), they are often explicitly defined by the author of a text, repeatedly used, and otherwise heavily scaffolded (e.g., made a part of a glossary).

## **Tier Two Words and Access to Complex Texts**

Because Tier Three words are obviously unfamiliar to most students, contain the ideas necessary to a new topic, and are recognized as both important and specific to the subject area in which they are instructing students, teachers often define Tier Three words prior to students encountering them in a text and then reinforce their acquisition throughout a lesson. Unfortunately, this is not typically the case with Tier Two words, which by definition are not unique to a particular discipline and as a result are not the clear responsibility of a particular content area teacher. What is more, many Tier Two words are far less well defined by contextual clues in the texts in which they appear and are far less likely to be defined explicitly within a text than are Tier Three words. Yet Tier Two words are frequently encountered in complex written texts and are particularly powerful because of their wide applicability to many sorts of reading. Teachers thus need to be alert to the presence of Tier Two words and determine which ones need careful attention.

The Big Idea:

teach writing to 1) argue logically, 2) explain, and 3) tell a story [somewhat]; the order used to be reversed.

### **Argument**

Arguments are used for many purposes—to change the reader's point of view, to bring about some action on the reader's part, or to ask the reader to accept the writer's explanation or evaluation of a concept, issue, or problem. An argument is a reasoned, logical way of demonstrating that the writer's position, belief, or conclusion is valid. In English language arts, students make claims about the worth or meaning of a literary work or works. They defend their interpretations or judgments with evidence from the text(s) they are writing about. In history/social studies, students analyze evidence from multiple primary and secondary sources to advance a claim that is best supported by the evidence, and they argue for a historically or empirically situated interpretation. In science, students make claims in the form of statements or conclusions that answer questions or address problems. Using data in a scientifically acceptable form, students marshal evidence and draw on their understanding of scientific concepts to argue in support of their claims. Although young children are not able to produce fully developed logical arguments, they develop a variety of methods to extend and elaborate their work by providing examples, offering reasons for their assertions, and explaining cause and effect. These kinds of expository structures are steps on the road to argument. In grades K-5, the term "opinion" is used to refer to this developing form of argument.

### Informational/Explanatory Writing

Informational/explanatory writing conveys information accurately. This kind of writing serves one or more closely related purposes: to increase readers' knowledge of a subject, to help readers better understand a procedure or process, or to provide readers with an enhanced comprehension of a concept. Informational/explanatory writing addresses matters such as types (What are the different types of poetry?) and components (What are the parts of a motor?); size, function, or behavior (How big is the United States? What is an X-ray used for? How do penguins find food?): how things work (How does the legislative branch of government function?); and why things happen (Why do some authors blend genres?). To produce this kind of writing, students draw from what they already know and from primary and secondary sources. With practice, students become better able to develop a controlling idea and a coherent focus on a topic and more skilled at selecting and incorporating relevant examples, facts, and details into their writing. They are also able to use a variety of techniques to convey information, such as naming, defining, describing, or differentiating different types or parts; comparing or contrasting ideas or concepts; and citing an anecdote or a scenario to illustrate a point. Informational/explanatory writing includes a wide array of genres, including academic genres such as literary analyses, scientific and historical reports, summaries, and précis writing as well as forms of workplace and functional writing such as instructions, manuals, memos, reports, applications, and résumés. As students advance through the grades, they expand their repertoire of informational/explanatory genres and use them effectively in a variety of disciplines and domains.

Although information is provided in both arguments and explanations, the two types of writing have different aims. Arguments seek to make people believe that something is true or to persuade people to change their beliefs or behavior. Explanations, on the other hand, start with the assumption of truthfulness and answer questions about why or how. Their aim is to make the reader understand rather than to persuade him or her to accept a certain point of view. In short, arguments are used for persuasion and explanations for clarification.

Like arguments, explanations provide information about causes, contexts, and consequences of processes, phenomena, states of affairs, objects, terminology, and so on. However, in an argument, the writer not only gives information but also presents a case with the "pros" (supporting ideas) and "cons" (opposing ideas) on a debatable issue. Because an argument deals with whether the main claim is true, it demands empirical descriptive evidence, statistics, or definitions for support. When writing an argument, the writer supports his or her claim(s) with sound reasoning and relevant and sufficient evidence.

## **Narrative Writing**

Narrative writing conveys experience, either real or imaginary, and uses time as its deep structure. It can be used for many purposes, such as to inform, instruct, persuade, or entertain. In English language arts, students produce narratives that take the form of creative fictional stories, memoirs, anecdotes, and autobiographies. Over time, they learn to provide visual details of scenes, objects, or people; to depict specific actions (for example, movements, gestures,

## Creative Writing beyond Narrative

The narrative category does not include all of the possible forms of creative writing, such as many types of poetry. The Standards leave the inclusion and evaluation of other such forms to teacher discretion.

## The Big Idea:

anchor standards in reading, writing and language [usually 10] spiral vertically from grades 6-12

## College and Career Readiness Anchor Standards for Reading

The grades 6-12 standards on the following pages define what students should understand and be able to do by the end of each grade. They correspond to the College and Career Readiness (CCR) anchor standards below by number. The CCR and grade-specific standards are necessary complements—the former providing broad standards, the latter providing additional specificity—that together define the skills and understandings that all students must demonstrate.

## **Key Ideas and Details**

- 1. Read closely to determine what the text says explicitly and to make logical inferences from it; cite specific textual evidence when writing or speaking to support conclusions drawn from the text.
- 2. Determine central ideas or themes of a text and analyze their development; summarize the key supporting details and ideas.
- 3. Analyze how and why individuals, events, and ideas develop and interact over the course of a text.

### Craft and Structure

- 4. Interpret words and phrases as they are used in a text, including determining technical, connotative, and figurative meanings, and analyze how specific word choices shape meaning or tone.
- 5. Analyze the structure of texts, including how specific sentences, paragraphs, and larger portions of the text (e.g., a section, chapter, scene, or stanza) relate to each other and the whole.
- 6. Assess how point of view or purpose shapes the content and style of a text.

## Integration of Knowledge and Ideas

- 7. Integrate and evaluate content presented in diverse formats and media, including visually and quantitatively, as well as in words.\*
- 8. Delineate and evaluate the argument and specific claims in a text, including the validity of the reasoning as well as the relevance and sufficiency of the evidence.
- 9. Analyze how two or more texts address similar themes or topics in order to build knowledge or to compare the approaches the authors take.

## Range of Reading and Level of Text Complexity

10. Read and comprehend complex literary and informational texts independently and proficiently.

## Note on range and of student reading

To become college and students must grapple of exceptional craft and whose range extends a cultures, and centuries. offer profound insights condition and serve as i students' own thinking Along with high-quality works, these texts shou from among seminal U. the classics of American the timeless dramas of Through wide and deep literature and literary no steadily increasing soph students gain a reservo and cultural knowledge and images; the ability intricate arguments; and to surmount the challer complex texts.

The following standards offer a focus for instruction each year and help ensure that students gain adequate exposure to a range of texts and tasks. Rigor is also infused through the requirement that students read increasingly complex texts through the grades. Students advancing through the grades are expected to meet each year's grade-specific standards and retain or further develop skills and understandings mastered in preceding grades.

	Grade 6 students:		Grade 7 students:		Grade 8 students:
Ke	y Ideas and Details				
1.	Cite textual evidence to support analysis of what the text says explicitly as well as inferences drawn from the text.	1.	Cite several pieces of textual evidence to support analysis of what the text says explicitly as well as inferences drawn from the text.	1.	Cite the textual evidence that most strongly supports an analysis of what the text says explicitly as well as inferences drawn from the text.
2.	Determine a theme or central idea of a text and how it is conveyed through particular details; provide a summary of the text distinct from personal opinions or judgments.	2.	Determine a theme or central idea of a text and analyze its development over the course of the text; provide an objective summary of the text.	2.	Determine a theme or central idea of a text and analyze its development over the course of the text, including its relationship to the characters, setting, and plot; provide an objective summary of the text.
3.	Describe how a particular story's or drama's plot unfolds in a series of episodes as well as how the characters respond or change as the plot moves toward a resolution.	3.	Analyze how particular elements of a story or drama interact (e.g., how setting shapes the characters or plot).	3.	Analyze how particular lines of dialogue or incidents in a story or drama propel the action, reveal aspects of a character, or provoke a decision.
Cra	aft and Structure				
4.	Determine the meaning of words and phrases as they are used in a text, including figurative and connotative meanings; analyze the impact of a specific word choice on meaning and tone.	4.	Determine the meaning of words and phrases as they are used in a text, including figurative and connotative meanings; analyze the impact of rhymes and other repetitions of sounds (e.g., alliteration) on a specific verse or stanza of a poem or section of a story or drama.	4.	Determine the meaning of words and phrases as they are used in a text, including figurative and connotative meanings; analyze the impact of specific word choices on meaning and tone, including analogies or allusions to other texts.
5.	Analyze how a particular sentence, chapter, scene, or stanza fits into the overall structure of a text and contributes to the development of the theme, setting, or plot.	5.	Analyze how a drama's or poem's form or structure (e.g., soliloquy, sonnet) contributes to its meaning.	5.	Compare and contrast the structure of two or more texts and analyze how the differing structure of each text contributes to its meaning and style.
6.	Explain how an author develops the point of view of the narrator or speaker in a text.	6.	Analyze how an author develops and contrasts the points of view of different characters or narrators in a text.	6.	Analyze how differences in the points of view of the characters and the audience or reader (e.g., created through the use of dramatic irony) create such effects as suspense or humor.

	Grade 6 students:		Grade 7 students:		Grade 8 students:				
Int	ntegration of Knowledge and Ideas								
7.	Compare and contrast the experience of reading a story, drama, or poem to listening to or viewing an audio, video, or live version of the text, including contrasting what they "see" and "hear" when reading the text to what they perceive when they listen or watch.	7.	Compare and contrast a written story, drama, or poem to its audio, filmed, staged, or multimedia version, analyzing the effects of techniques unique to each medium (e.g., lighting, sound, color, or camera focus and angles in a film).	7.	Analyze the extent to which a filmed or live production of a story or drama stays faithful to or departs from the text or script, evaluating the choices made by the director or actors.				
8.	(Not applicable to literature)	8.	(Not applicable to literature)	8.	(Not applicable to literature)				
9.	Compare and contrast texts in different forms or genres (e.g., stories and poems; historical novels and fantasy stories) in terms of their approaches to similar themes and topics.	9.	Compare and contrast a fictional portrayal of a time, place, or character and a historical account of the same period as a means of understanding how authors of fiction use or alter history.	9.	Analyze how a modern work of fiction draws on themes, patterns of events, or character types from myths, traditional stories, or religious works such as the Bible, including describing how the material is rendered new.				
Ra	nge of Reading and Level of Text Complexi	ty							
10.	By the end of the year, read and comprehend literature, including stories, dramas, and poems, in the grades 6-8 text complexity band proficiently, with scaffolding as needed at the high end of the range.	10.	By the end of the year, read and comprehend literature, including stories, dramas, and poems, in the grades 6-8 text complexity band proficiently, with scaffolding as needed at the high end of the range.	10.	By the end of the year, read and comprehend literature, including stories, dramas, and poems, at the high end of grades 6-8 text complexity band independently and proficiently.				

	Grade 6 students:		Grade 7 students:		Grade 8 students:
Ke	y Ideas and Details				
1.	Cite textual evidence to support analysis of what the text says explicitly as well as inferences drawn from the text.	1.	Cite several pieces of textual evidence to support analysis of what the text says explicitly as well as inferences drawn from the text.	1.	Cite the textual evidence that most strongly supports an analysis of what the text says explicitly as well as inferences drawn from the text.
2.	Determine a central idea of a text and how it is conveyed through particular details; provide a summary of the text distinct from personal opinions or judgments.	2.	Determine two or more central ideas in a text and analyze their development over the course of the text; provide an objective summary of the text.	2.	Determine a central idea of a text and analyze its development over the course of the text, including its relationship to supporting ideas; provide an objective summary of the text.
3.	Analyze in detail how a key individual, event, or idea is introduced, illustrated, and elaborated in a text (e.g., through examples or anecdotes).	3.	Analyze the interactions between individuals, events, and ideas in a text (e.g., how ideas influence individuals or events, or how individuals influence ideas or events).	3.	Analyze how a text makes connections among and distinctions between individuals, ideas, or events (e.g., through comparisons, analogies, or categories).
Cr	aft and Structure				
4.	Determine the meaning of words and phrases as they are used in a text, including figurative, connotative, and technical meanings.	4.	Determine the meaning of words and phrases as they are used in a text, including figurative, connotative, and technical meanings; analyze the impact of a specific word choice on meaning and tone.	4.	Determine the meaning of words and phrases as they are used in a text, including figurative, connotative, and technical meanings; analyze the impact of specific word choices on meaning and tone, including analogies or allusions to other texts.
5.	Analyze how a particular sentence, paragraph, chapter, or section fits into the overall structure of a text and contributes to the development of the ideas.	5.	Analyze the structure an author uses to organize a text, including how the major sections contribute to the whole and to the development of the ideas.	5.	Analyze in detail the structure of a specific paragraph in a text, including the role of particular sentences in developing and refining a key concept.
6.	Determine an author's point of view or purpose in a text and explain how it is conveyed in the text.	6.	Determine an author's point of view or purpose in a text and analyze how the author distinguishes his or her position from that of others.	6.	Determine an author's point of view or purpose in a text and analyze how the author acknowledges and responds to conflicting evidence or viewpoints.
Int	egration of Knowledge and Ideas				
7.	Integrate information presented in different media or formats (e.g., visually, quantitatively) as well as in words to develop a coherent understanding of a topic or issue.	7.	Compare and contrast a text to an audio, video, or multimedia version of the text, analyzing each medium's portrayal of the subject (e.g., how the delivery of a speech affects the impact of the words).	7.	Evaluate the advantages and disadvantages of using different mediums (e.g., print or digital text, video, multimedia) to present a particular topic or idea.
8.	Trace and evaluate the argument and specific claims in a text, distinguishing claims that are supported by reasons and evidence from claims that are not.	8.	Trace and evaluate the argument and specific claims in a text, assessing whether the reasoning is sound and the evidence is relevant and sufficient to support the claims.	8.	Delineate and evaluate the argument and specific claims in a text, assessing whether the reasoning is sound and the evidence is relevant and sufficient; recognize when irrelevant evidence is introduced.
9.	Compare and contrast one author's presentation of events with that of another (e.g., a memoir written by and a biography on the same person).	9.	Analyze how two or more authors writing about the same topic shape their presentations of key information by emphasizing different evidence or advancing different interpretations of facts.	9.	Analyze a case in which two or more texts provide conflicting information on the same topic and identify where the texts disagree on matters of fact or interpretation.
Ra	nge of Reading and Level of Text Complex	ity			
10.	By the end of the year, read and comprehend literary nonfiction in the grades 6-8 text complexity band proficiently, with scaffolding as needed at the high end of the range.	10.	By the end of the year, read and comprehend literary nonfiction in the grades 6-8 text complexity band proficiently, with scaffolding as needed at the high end of the range.	10.	By the end of the year, read and comprehend literary nonfiction at the high end of the grades 6-8 text complexity band independently and proficiently.

## College and Career Readiness Anchor Standards for Writing

The grades 6-12 standards on the following pages define what students should understand and be able to do by the end of each grade. They correspond to the College and Career Readiness (CCR) anchor standards below by number. The CCR and grade-specific standards are necessary complements—the former providing broad standards, the latter providing additional specificity—that together define the skills and understandings that all students must demonstrate.

## **Text Types and Purposes\***

- 1. Write arguments to support claims in an analysis of substantive topics or texts, using valid reasoning and relevant and sufficient evidence.
- 2. Write informative/explanatory texts to examine and convey complex ideas and information clearly and accurately through the effective selection, organization, and analysis of content.
- 3. Write narratives to develop real or imagined experiences or events using effective technique, well-chosen details, and well-structured event sequences.

## **Production and Distribution of Writing**

- 4. Produce clear and coherent writing in which the development, organization, and style are appropriate to task, purpose, and audience.
- 5. Develop and strengthen writing as needed by planning, revising, editing, rewriting, or trying a new approach.
- 6. Use technology, including the Internet, to produce and publish writing and to interact and collaborate with others.

## Research to Build and Present Knowledge

- 7. Conduct short as well as more sustained research projects based on focused questions, demonstrating understanding of the subject under investigation.
- 8. Gather relevant information from multiple print and digital sources, assess the credibility and accuracy of each source, and integrate the information while avoiding plagiarism.
- 9. Draw evidence from literary or informational texts to support analysis, reflection, and research.

## Range of Writing

10. Write routinely over extended time frames (time for research, reflection, and revision) and shorter time frames (a single sitting or a day or two) for a range of tasks, purposes, and audiences.

## Note on range of student wr

For students, write of asserting and o showing what the subject, and conv have experienced and felt. To be co ready writers, stu task, purpose, an careful considera information, struc deliberately. They to combine eleme kinds of writingnarrative strategi and explanation v to produce comp writing. They nee use technology s creating, refining, writing. They hav at gathering infor sources, and citin reporting finding and analysis of so and cogent mann the flexibility, con fluency to produc draft text under a well as the capac make improveme

writing over mult

circumstances en

The following standards for grades 6-12 offer a focus for instruction each year to help ensure that students gain adequate mastery of a range of skills and applications. Each year in their writing, students should demonstrate increasing sophistication in all aspects of language use, from vocabulary and syntax to the development and organization of ideas, and they should address increasingly demanding content and sources. Students advancing through the grades are expected to meet each year's grade-specific standards and retain or further develop skills and understandings mastered in preceding grades. The expected growth in student writing ability is reflected both in the standards themselves and in the collection of annotated student writing samples in Appendix C.

Grade 6 students:	Grade 7 students:	Grade 8 students:
Text Types and Purposes		
<ul> <li>Write arguments to support claims with clear reasons and relevant evidence.</li> <li>a. Introduce claim(s) and organize the reasons and evidence clearly.</li> <li>b. Support claim(s) with clear reasons and relevant evidence, using credible sources and demonstrating an understanding of the topic or text.</li> <li>c. Use words, phrases, and clauses to clarify the relationships among claim(s) and reasons.</li> <li>d. Establish and maintain a formal style.</li> <li>e. Provide a concluding statement or section that follows from the argument presented.</li> </ul>	<ol> <li>Write arguments to support claims with clear reasons and relevant evidence.</li> <li>a. Introduce claim(s), acknowledge alternate or opposing claims, and organize the reasons and evidence logically.</li> <li>b. Support claim(s) with logical reasoning and relevant evidence, using accurate, credible sources and demonstrating an understanding of the topic or text.</li> <li>c. Use words, phrases, and clauses to create cohesion and clarify the relationships among claim(s), reasons, and evidence.</li> <li>d. Establish and maintain a formal style.</li> <li>e. Provide a concluding statement or section that follows from and supports the argument presented.</li> </ol>	<ol> <li>Write arguments to support claims with clear reasons and relevant evidence.</li> <li>a. Introduce claim(s), acknowledge and distinguish the claim(s) from alternate or opposing claims, and organize the reasons and evidence logically.</li> <li>b. Support claim(s) with logical reasoning and relevant evidence, using accurate, credible sources and demonstrating an understanding of the topic or text.</li> <li>c. Use words, phrases, and clauses to create cohesion and clarify the relationships among claim(s), counterclaims, reasons, and evidence.</li> <li>d. Establish and maintain a formal style.</li> <li>e. Provide a concluding statement or section that follows from and supports the argument presented.</li> </ol>
<ul> <li>Write informative/explanatory texts to examine a topic and convey ideas, concepts, and information through the selection, organization, and analysis of relevant content.</li> <li>a. Introduce a topic; organize ideas, concepts, and information, using strategies such as definition, classification, comparison/contrast, and cause/effect; include formatting (e.g., headings), graphics (e.g., charts, tables), and multimedia when useful to aiding comprehension.</li> <li>b. Develop the topic with relevant facts, definitions, concrete details, quotations, or other information and examples.</li> <li>c. Use appropriate transitions to clarify the relationships among ideas and concepts.</li> </ul>	<ol> <li>Write informative/explanatory texts to examine a topic and convey ideas, concepts, and information through the selection, organization, and analysis of relevant content.</li> <li>a. Introduce a topic clearly, previewing what is to follow; organize ideas, concepts, and information, using strategies such as definition, classification, comparison/contrast, and cause/effect; include formatting (e.g., headings), graphics (e.g., charts, tables), and multimedia when useful to aiding comprehension.</li> <li>b. Develop the topic with relevant facts, definitions, concrete details, quotations, or other information and examples.</li> <li>c. Use appropriate transitions to create cohesion and clarify the relationships among ideas and concepts.</li> </ol>	<ol> <li>Write informative/explanatory texts to examine a topic and convey ideas, concepts, and information through the selection, organization, and analysis of relevant content.</li> <li>a. Introduce a topic clearly, previewing what is to follow; organize ideas, concepts, and information into broader categories; include formatting (e.g., headings), graphics (e.g., charts, tables), and multimedia when useful to aiding comprehension.</li> <li>b. Develop the topic with relevant, well-chosen facts, definitions, concrete details, quotations, or other information and examples.</li> <li>c. Use appropriate and varied transitions to create cohesion and clarify the relationships among ideas and concepts.</li> </ol>
<ul><li>d. Use precise language and domain-specific vocabulary to inform about or explain the topic.</li><li>e. Establish and maintain a formal style.</li></ul>	<ul> <li>d. Use precise language and domain-specific vocabulary to inform about or explain the topic.</li> </ul>	<ul> <li>d. Use precise language and domain-specific vocabulary to inform about or explain the topic</li> <li>e. Establish and maintain a formal style.</li> <li>f. Provide a concluding statement or section that</li> </ul>
f. Provide a concluding statement or section that	e. Establish and maintain a formal style.	follows from and supports the information or

Provide a concluding statement or section

or explanation presented.

that follows from and supports the information

explanation presented.

presented.

follows from the information or explanation

Grade 6 students:	Grade 7 students:	Grade 8 students:
Text Types and Purposes (continued)		
3. Write narratives to develop real or imagined experiences or events using effective technique, relevant descriptive details, and well-structured event sequences.	3. Write narratives to develop real or imagined experiences or events using effective technique, relevant descriptive details, and well-structured event sequences.	3. Write narratives to develop real or imagined experiences or events using effective technique, relevant descriptive details, and well-structured event sequences.
<ul> <li>Engage and orient the reader by establishing a context and introducing a narrator and/or characters; organize an event sequence that unfolds naturally and logically.</li> </ul>	<ul> <li>Engage and orient the reader by establishing a context and point of view and introducing a narrator and/or characters; organize an event sequence that unfolds naturally and logically.</li> </ul>	<ul> <li>Engage and orient the reader by establishing a context and point of view and introducing a narrator and/or characters; organize an event sequence that unfolds naturally and logically.</li> </ul>
<ul> <li>Use narrative techniques, such as dialogue, pacing, and description, to develop experiences, events, and/or characters.</li> </ul>	<ul> <li>Use narrative techniques, such as dialogue, pacing, and description, to develop experiences, events, and/or characters.</li> </ul>	<ul> <li>Use narrative techniques, such as dialogue, pacing, description, and reflection, to develop experiences, events, and/or characters.</li> </ul>
<ul> <li>Use a variety of transition words, phrases, and clauses to convey sequence and signal shifts from one time frame or setting to another.</li> </ul>	<ul> <li>Use a variety of transition words, phrases, and clauses to convey sequence and signal shifts from one time frame or setting to another.</li> </ul>	c. Use a variety of transition words, phrases, and clauses to convey sequence, signal shifts from one time frame or setting to another, and
<ul> <li>d. Use precise words and phrases, relevant descriptive details, and sensory language to convey experiences and events.</li> </ul>	<ul> <li>d. Use precise words and phrases, relevant descriptive details, and sensory language to capture the action and convey experiences</li> </ul>	show the relationships among experiences and events.  d. Use precise words and phrases, relevant
e. Provide a conclusion that follows from the narrated experiences or events.	and events.  e. Provide a conclusion that follows from and reflects on the narrated experiences or events.	descriptive details, and sensory language to capture the action and convey experiences and events.  e. Provide a conclusion that follows from and reflects on the narrated experiences or events.
Production and Distribution of Writing		
4. Produce clear and coherent writing in which the development, organization, and style are appropriate to task, purpose, and audience. (Grade-specific expectations for writing types are defined in standards 1–3 above.)	4. Produce clear and coherent writing in which the development, organization, and style are appropriate to task, purpose, and audience. (Grade-specific expectations for writing types are defined in standards 1–3 above.)	4. Produce clear and coherent writing in which the development, organization, and style are appropriate to task, purpose, and audience. (Grade-specific expectations for writing types are defined in standards 1–3 above.)
5. With some guidance and support from peers and adults, develop and strengthen writing as needed by planning, revising, editing, rewriting, or trying a new approach. (Editing for conventions should demonstrate command of Language standards 1-3 up to and including grade 6 on page 52.)	5. With some guidance and support from peers and adults, develop and strengthen writing as needed by planning, revising, editing, rewriting, or trying a new approach, focusing on how well purpose and audience have been addressed. (Editing for conventions should demonstrate command of Language standards 1–3 up to and including grade 7 on page 52.)	5. With some guidance and support from peers and adults, develop and strengthen writing as needed by planning, revising, editing, rewriting, or trying a new approach, focusing on how well purpose and audience have been addressed. (Editing for conventions should demonstrate command of Language standards 1–3 up to and including grade 8 on page 52.)
6. Use technology, including the Internet, to produce and publish writing as well as to interact and collaborate with others; demonstrate sufficient command of keyboarding skills to type a minimum of three pages in a single sitting.	6. Use technology, including the Internet, to produce and publish writing and link to and cite sources as well as to interact and collaborate with others, including linking to and citing sources.	6. Use technology, including the Internet, to produce and publish writing and present the relationships between information and ideas efficiently as well as to interact and collaborate with others.

	Grade 6 students:		Grade 7 students:		Grade 8 students:
Re	esearch to Build and Present Knowledge				
7.	Conduct short research projects to answer a question, drawing on several sources and refocusing the inquiry when appropriate.	7.	Conduct short research projects to answer a question, drawing on several sources and generating additional related, focused questions for further research and investigation.	7.	Conduct short research projects to answer a question (including a self-generated question), drawing on several sources and generating additional related, focused questions that allow for multiple avenues of exploration.
8.	Gather relevant information from multiple print and digital sources; assess the credibility of each source; and quote or paraphrase the data and conclusions of others while avoiding plagiarism and providing basic bibliographic information for sources.	8.	Gather relevant information from multiple print and digital sources, using search terms effectively; assess the credibility and accuracy of each source; and quote or paraphrase the data and conclusions of others while avoiding plagiarism and following a standard format for citation.	8.	Gather relevant information from multiple print and digital sources, using search terms effectively; assess the credibility and accuracy of each source; and quote or paraphrase the data and conclusions of others while avoiding plagiarism and following a standard format for citation.
9.	<ul> <li>Draw evidence from literary or informational texts to support analysis, reflection, and research.</li> <li>a. Apply grade 6 Reading standards to literature (e.g., "Compare and contrast texts in different forms or genres [e.g., stories and poems; historical novels and fantasy stories] in terms of their approaches to similar themes and topics").</li> <li>b. Apply grade 6 Reading standards to literary nonfiction (e.g., "Trace and evaluate the argument and specific claims in a text, distinguishing claims that are supported by reasons and evidence from claims that are not").</li> </ul>	9.	<ul> <li>Draw evidence from literary or informational texts to support analysis, reflection, and research.</li> <li>a. Apply grade 7 Reading standards to literature (e.g., "Compare and contrast a fictional portrayal of a time, place, or character and a historical account of the same period as a means of understanding how authors of fiction use or alter history").</li> <li>b. Apply grade 7 Reading standards to literary nonfiction (e.g. "Trace and evaluate the argument and specific claims in a text, assessing whether the reasoning is sound and the evidence is relevant and sufficient to support the claims").</li> </ul>	9.	Draw evidence from literary or informational texts to support analysis, reflection, and research.  a. Apply grade 8 Reading standards to literature (e.g., "Analyze how a modern work of fiction draws on themes, patterns of events, or character types from myths, traditional stories, or religious works such as the Bible, including describing how the material is rendered new").  b. Apply grade 8 Reading standards to literary nonfiction (e.g., "Delineate and evaluate the argument and specific claims in a text, assessing whether the reasoning is sound and the evidence is relevant and sufficient; recognize when irrelevant evidence is introduced").
Ra	ange of Writing				
10.	Write routinely over extended time frames (time for research, reflection, and revision) and shorter time frames (a single sitting or a day or two) for a range of discipline-specific tasks, purposes, and audiences.	10.	Write routinely over extended time frames (time for research, reflection, and revision) and shorter time frames (a single sitting or a day or two) for a range of discipline-specific tasks, purposes, and audiences.	10.	Write routinely over extended time frames (time for research, reflection, and revision) and shorter time frames (a single sitting or a day or two) for a range of discipline-specific tasks, purposes, and audiences.

The Big Idea:

put less emphasis on listening and speaking; put more emphasis on the form of language.

## College and Career Readiness Anchor Standards for Speaking and Listening

The grades 6-12 standards on the following pages define what students should understand and be able to do by the end of each grade. They correspond to the College and Career Readiness (CCR) anchor standards below by number. The CCR and grade-specific standards are necessary complements—the former providing broad standards, the latter providing additional specificity—that together define the skills and understandings that all students must demonstrate.

## **Comprehension and Collaboration**

- 1. Prepare for and participate effectively in a range of conversations and collaborations with diverse partners, building on others' ideas and expressing their own clearly and persuasively.
- 2. Integrate and evaluate information presented in diverse media and formats, including visually, quantitatively, and orally.
- 3. Evaluate a speaker's point of view, reasoning, and use of evidence and rhetoric.

## Presentation of Knowledge and Ideas

- 4. Present information, findings, and supporting evidence such that listeners can follow the line of reasoning and the organization, development, and style are appropriate to task, purpose, and audience.
- 5. Make strategic use of digital media and visual displays of data to express information and enhance understanding of presentations.
- 6. Adapt speech to a variety of contexts and communicative tasks, demonstrating command of formal English when indicated or appropriate.

## Note on range and content of student speaking and listening

To become college and career ready, students must have ample opportunities to take part in a variety of rich, structured conversations—as part of a whole class, in small groups, and with a partner-built around important content in various domains. They must be able to contribute appropriately to these conversations, to make comparisons and contrasts, and to analyze and synthesize a multitude of ideas in accordance with the standards of evidence appropriate to a particular discipline. Whatever their intended major or profession, high school graduates will depend heavily on their ability to listen attentively to others so that they are able to build on others' meritorious ideas while expressing their own clearly and persuasively.

New technologies have broadened and expanded the role that speaking and listening play in acquiring and sharing knowledge and have tightened their link to other forms of communication. The Internet has accelerated the speed at which connections between speaking, listening, reading, and writing can be made, requiring that students be ready to use these modalities nearly simultaneously. Technology itself is changing quickly, creating a new urgency for students to be adaptable in response to change.

The following standards for grades 6-12 offer a focus for instruction in each year to help ensure that students gain adequate mastery of a range of skills and applications. Students advancing through the grades are expected to meet each year's grade-specific standards and retain or further develop skills and understandings mastered in preceding grades.

	Grade 6 students:		Grade 7 students:		Grade 8 students:
Со	mprehension and Collaboration				
1.	Engage effectively in a range of collaborative discussions (one-on-one, in groups, and teacherled) with diverse partners on <i>grade 6 topics, texts, and issues</i> , building on others' ideas and expressing their own clearly.	1.	Engage effectively in a range of collaborative discussions (one-on-one, in groups, and teacherled) with diverse partners on <i>grade 7 topics, texts, and issues,</i> building on others' ideas and expressing their own clearly.	1.	Engage effectively in a range of collaborative discussions (one-on-one, in groups, and teacherled) with diverse partners on <i>grade 8 topics, texts, and issues,</i> building on others' ideas and expressing their own clearly.
	a. Come to discussions prepared, having read or studied required material; explicitly draw on that preparation by referring to evidence on the topic, text, or issue to probe and reflect on ideas under discussion.		a. Come to discussions prepared, having read or researched material under study; explicitly draw on that preparation by referring to evidence on the topic, text, or issue to probe and reflect on ideas under discussion.		a. Come to discussions prepared, having read or researched material under study; explicitly draw on that preparation by referring to evidence on the topic, text, or issue to probe and reflect on ideas under discussion.
	<ul> <li>Follow rules for collegial discussions, set specific goals and deadlines, and define individual roles as needed.</li> </ul>		<ul> <li>Follow rules for collegial discussions, track progress toward specific goals and deadlines, and define individual roles as needed.</li> </ul>		<ul> <li>Follow rules for collegial discussions and decision-making, track progress toward specific goals and deadlines, and define</li> </ul>
	c. Pose and respond to specific questions with elaboration and detail by making comments that contribute to the topic, text, or issue under discussion.		c. Pose questions that elicit elaboration and respond to others' questions and comments with relevant observations and ideas that bring the discussion back on topic as needed.		<ul><li>individual roles as needed.</li><li>c. Pose questions that connect the ideas of several speakers and respond to others' questions and comments with relevant</li></ul>
	<ul> <li>Review the key ideas expressed and demonstrate understanding of multiple perspectives through reflection and paraphrasing.</li> </ul>		<ul> <li>Acknowledge new information expressed by others and, when warranted, modify their own views.</li> </ul>		<ul><li>evidence, observations, and ideas.</li><li>d. Acknowledge new information expressed by others, and, when warranted, qualify or justify their own views in light of the evidence presented.</li></ul>
2.	Interpret information presented in diverse media and formats (e.g., visually, quantitatively, orally) and explain how it contributes to a topic, text, or issue under study.	2.	Analyze the main ideas and supporting details presented in diverse media and formats (e.g., visually, quantitatively, orally) and explain how the ideas clarify a topic, text, or issue under study.	2.	Analyze the purpose of information presented in diverse media and formats (e.g., visually, quantitatively, orally) and evaluate the motives (e.g., social, commercial, political) behind its presentation.
3.	Delineate a speaker's argument and specific claims, distinguishing claims that are supported by reasons and evidence from claims that are not.	3.	Delineate a speaker's argument and specific claims, evaluating the soundness of the reasoning and the relevance and sufficiency of the evidence.	3.	Delineate a speaker's argument and specific claims, evaluating the soundness of the reasoning and relevance and sufficiency of the evidence and identifying when irrelevant evidence is introduced.
Pre	esentation of Knowledge and Ideas				
4.	Present claims and findings, sequencing ideas logically and using pertinent descriptions, facts, and details to accentuate main ideas or themes; use appropriate eye contact, adequate volume, and clear pronunciation.	4.	Present claims and findings, emphasizing salient points in a focused, coherent manner with pertinent descriptions, facts, details, and examples; use appropriate eye contact, adequate volume, and clear pronunciation.	4.	Present claims and findings, emphasizing salient points in a focused, coherent manner with relevant evidence, sound valid reasoning, and well-chosen details; use appropriate eye contact, adequate volume, and clear pronunciation.
5.	Include multimedia components (e.g., graphics, images, music, sound) and visual displays in presentations to clarify information.	5.	Include multimedia components and visual displays in presentations to clarify claims and findings and emphasize salient points.	5.	Integrate multimedia and visual displays into presentations to clarify information, strengthen claims and evidence, and add interest.
6.	Adapt speech to a variety of contexts and tasks, demonstrating command of formal English when indicated or appropriate. (See grade 6 Language standards 1 and 3 on page 52 for specific expectations.)	6.	Adapt speech to a variety of contexts and tasks, demonstrating command of formal English when indicated or appropriate. (See grade 7 Language standards 1 and 3 on page 52 for specific expectations.)	6.	Adapt speech to a variety of contexts and tasks, demonstrating command of formal English when indicated or appropriate. (See grade 8 Language standards 1 and 3 on page 52 for specific expectations.)

## College and Career Readiness Anchor Standards for Language

The grades 6-12 standards on the following pages define what students should understand and be able to do by the end of each grade. They correspond to the College and Career Readiness (CCR) anchor standards below by number. The CCR and grade-specific standards are necessary complements—the former providing broad standards, the latter providing additional specificity—that together define the skills and understandings that all students must demonstrate.

### **Conventions of Standard English**

- 1. Demonstrate command of the conventions of standard English grammar and usage when writing or speaking.
- 2. Demonstrate command of the conventions of standard English capitalization, punctuation, and spelling when writing.

### **Knowledge of Language**

3. Apply knowledge of language to understand how language functions in different contexts, to make effective choices for meaning or style, and to comprehend more fully when reading or listening.

## Vocabulary Acquisition and Use

- 4. Determine or clarify the meaning of unknown and multiple-meaning words and phrases by using context clues, analyzing meaningful word parts, and consulting general and specialized reference materials, as appropriate.
- 5. Demonstrate understanding of figurative language, word relationships, and nuances in word meanings.
- 6. Acquire and use accurately a range of general academic and domain-specific words and phrases sufficient for reading, writing, speaking, and listening at the college and career readiness level; demonstrate independence in gathering vocabulary knowledge when considering a word or phrase important to comprehension or expression.

## Note on range and content of student language use

To be college and career ready in language, students must have firm control over the conventions of standard English. At the same time, they must come to appreciate that language is as at least as much a matter of craft as of rules and be able to choose words, syntax, and punctuation to express themselves and achieve particular functions and rhetorical effects. They must also have extensive vocabularies, built through reading and study, enabling them to comprehend complex texts and engage in purposeful writing about and conversations around content. They need to become skilled in determining or clarifying the meaning of words and phrases they encounter, choosing flexibly from an array of strategies to aid them. They must learn to see an individual word as part of a network of other words—words, for example, that have similar denotations but different connotations. The inclusion of Language standards in their own strand should not be taken as an indication that skills related to conventions, effective language use, and vocabulary are unimportant to reading, writing, speaking, and listening; indeed, they are inseparable from such contexts.

The following standards for grades 6-12 offer a focus for instruction each year to help ensure that students gain adequate mastery of a range of skills and applications. Students advancing through the grades are expected to meet each year's grade-specific standards and retain or further develop skills and understandings mastered in preceding grades. Beginning in grade 3, skills and understandings that are particularly likely to require continued attention in higher grades as they are applied to increasingly sophisticated writing and speaking are marked with an asterisk (\*). See the table on page 56 for a complete listing and Appendix A for an example of how these skills develop in sophistication.

	Grade 6 students:		Grade 7 students:		Grade 8 students:
Co	onventions of Standard English				
1.	Demonstrate command of the conventions of standard English grammar and usage when writing or speaking.  a. Ensure that pronouns are in the proper case (subjective, objective, possessive).  b. Use intensive pronouns (e.g., myself, ourselves).  c. Recognize and correct inappropriate shifts in pronoun number and person.*  d. Recognize and correct vague pronouns (i.e., ones with unclear or ambiguous antecedents).*  e. Recognize variations from standard English in their own and others' writing and speaking, and identify and use strategies to improve expression in conventional language.*	1.	<ul> <li>Demonstrate command of the conventions of standard English grammar and usage when writing or speaking.</li> <li>a. Explain the function of phrases and clauses in general and their function in specific sentences.</li> <li>b. Choose among simple, compound, complex, and compound-complex sentences to signal differing relationships among ideas.</li> <li>c. Place phrases and clauses within a sentence, recognizing and correcting misplaced and dangling modifiers.*</li> </ul>	1.	Demonstrate command of the conventions of standard English grammar and usage when writing or speaking.  a. Explain the function of verbals (gerunds, participles, infinitives) in general and their function in particular sentences.  b. Form and use verbs in the active and passive voice.  c. Form and use verbs in the indicative, imperative, interrogative, conditional, and subjunctive mood.  d. Recognize and correct inappropriate shifts in verb voice and mood.*
2.	Demonstrate command of the conventions of standard English capitalization, punctuation, and spelling when writing.  a. Use punctuation (commas, parentheses, dashes) to set off nonrestrictive/parenthetical elements.*  b. Spell correctly.	2.	Demonstrate command of the conventions of standard English capitalization, punctuation, and spelling when writing.  a. Use a comma to separate coordinate adjectives (e.g., It was a fascinating, enjoyable movie but not He wore an old[,] green shirt).  b. Spell correctly.	2.	<ul> <li>Demonstrate command of the conventions of standard English capitalization, punctuation, and spelling when writing.</li> <li>a. Use punctuation (comma, ellipsis, dash) to indicate a pause or break.</li> <li>b. Use an ellipsis to indicate an omission.</li> <li>c. Spell correctly.</li> </ul>
Kr	nowledge of Language				
3.	Use knowledge of language and its conventions when writing, speaking, reading, or listening.  a. Vary sentence patterns for meaning, reader/listener interest, and style.*  b. Maintain consistency in style and tone.*	3.	Use knowledge of language and its conventions when writing, speaking, reading, or listening.  a. Choose language that expresses ideas precisely and concisely, recognizing and eliminating wordiness and redundancy.*	3.	Use knowledge of language and its conventions when writing, speaking, reading, or listening.  a. Use verbs in the active and passive voice and in the conditional and subjunctive mood to achieve particular effects (e.g., emphasizing the actor or the action; expressing uncertainty or describing a state contrary to fact).

	Grade 6 students:		Grade 7 students:		Grade 8 students:
Vo	cabulary Acquisition and Use				
4.	Determine or clarify the meaning of unknown and multiple-meaning words and phrases based on <i>grade 6 reading and content</i> , choosing flexibly from a range of strategies.  a. Use context (e.g., the overall meaning of a	4.	Determine or clarify the meaning of unknown and multiple-meaning words and phrases based on <i>grade 7 reading and content</i> , choosing flexibly from a range of strategies.  a. Use context (e.g., the overall meaning of a	4.	Determine or clarify the meaning of unknown and multiple-meaning words or phrases based on <i>grade 8 reading and content</i> , choosing flexibly from a range of strategies.  a. Use context (e.g., the overall meaning of a
	sentence or paragraph; a word's position or function in a sentence) as a clue to the meaning of a word or phrase.		sentence or paragraph; a word's position or function in a sentence) as a clue to the meaning of a word or phrase.		sentence or paragraph; a word's position or function in a sentence) as a clue to the meaning of a word or phrase.
	<ul> <li>Use common, grade-appropriate Greek or Latin affixes and roots as clues to the meaning of a word (e.g., audience, auditory, audible).</li> </ul>		<ul> <li>Use common, grade-appropriate Greek or Latin affixes and roots as clues to the meaning of a word (e.g., belligerent, bellicose, rebel).</li> </ul>		<ul> <li>Use common, grade-appropriate Greek or Latin affixes and roots as clues to the meaning of a word (e.g., precede, recede, secede).</li> </ul>
	c. Consult reference materials (e.g., dictionaries, glossaries, thesauruses), both print and digital, to find the pronunciation of a word or determine or clarify its precise meaning or its part of speech.		<ul> <li>c. Consult general and specialized reference materials (e.g., dictionaries, glossaries, thesauruses), both print and digital, to find the pronunciation of a word or determine or clarify its precise meaning or its part of</li> </ul>		c. Consult general and specialized reference materials (e.g., dictionaries, glossaries, thesauruses), both print and digital, to find the pronunciation of a word or determine or clarify its precise meaning or its part of speech.
	d. Verify the preliminary determination of the meaning of a word or phrase (e.g., by checking the inferred meaning in context or in a dictionary).		speech.  d. Verify the preliminary determination of the meaning of a word or phrase (e.g., by checking the inferred meaning in context or in a dictionary).		d. Verify the preliminary determination of the meaning of a word or phrase (e.g., by checking the inferred meaning in context or in a dictionary).
5.	Demonstrate understanding of figurative language, word relationships, and nuances in word meanings.	language, word relationships, and nuances in w meanings.  a. Interpret figures of speech (e.g., literary, biblical, and mythological allusions) in contect the particular words but the mole, item/category)  language, word relationships, and nuances in w meanings.  a. Interpret figures of speech (e.g., literary, biblical, and mythological allusions) in contect the mole, item/category)  b. Use the relationship between particular word (e.g., synonym/antonym, analogy) to better	language, word relationships, and nuances in word	5.	Demonstrate understanding of figurative language, word relationships, and nuances in word meanings.  a. Interpret figures of speech (e.g. verbal irony,
	<ul> <li>a. Interpret figures of speech (e.g., personification) in context.</li> </ul>		a. Interpret figures of speech (e.g., literary, biblical, and mythological allusions) in context.		<ul> <li>puns) in context.</li> <li>b. Use the relationship between particular words to better understand each of the words.</li> <li>c. Distinguish among the connotations (associations) of words with similar denotations</li> </ul>
	<ul> <li>Use the relationship between particular words (e.g., cause/effect, part/whole, item/category) to better understand each of the words.</li> </ul>		<ul> <li>Use the relationship between particular words (e.g., synonym/antonym, analogy) to better understand each of the words.</li> </ul>		
	c. Distinguish among the connotations (associations) of words with similar denotations (definitions) (e.g., stingy, scrimping, economical, unwasteful, thrifty).		c. Distinguish among the connotations (associations) of words with similar denotations (definitions) (e.g., refined, respectful, polite, diplomatic, condescending).		(definitions) (e.g., bullheaded, willful, firm, persistent, resolute).
6.	Acquire and use accurately grade-appropriate general academic and domain-specific words and phrases; gather vocabulary knowledge when considering a word or phrase important to comprehension or expression.	6.	Acquire and use accurately grade-appropriate general academic and domain-specific words and phrases; gather vocabulary knowledge when considering a word or phrase important to comprehension or expression.	6.	Acquire and use accurately grade-appropriate general academic and domain-specific words and phrases; gather vocabulary knowledge when considering a word or phrase important to comprehension or expression.

## The Big Idea:

teach to reading and writing standards for literature and informational text - social studies and science.

## College and Career Readiness Anchor Standards for Reading

The grades 6-12 standards on the following pages define what students should understand and be able to do by the end of each grade span. They correspond to the College and Career Readiness (CCR) anchor standards below by number. The CCR and grade-specific standards are necessary complements—the former providing broad standards, the latter providing additional specificity—that together define the skills and understandings that all students must demonstrate.

### **Key Ideas and Details**

- 1. Read closely to determine what the text says explicitly and to make logical inferences from it; cite specific textual evidence when writing or speaking to support conclusions drawn from the text.
- 2. Determine central ideas or themes of a text and analyze their development; summarize the key supporting details and ideas.
- 3. Analyze how and why individuals, events, or ideas develop and interact over the course of a text.

### Craft and Structure

- 4. Interpret words and phrases as they are used in a text, including determining technical, connotative, and figurative meanings, and analyze how specific word choices shape meaning or tone.
- 5. Analyze the structure of texts, including how specific sentences, paragraphs, and larger portions of the text (e.g., a section, chapter, scene, or stanza) relate to each other and the whole.
- 6. Assess how point of view or purpose shapes the content and style of a text.

## Integration of Knowledge and Ideas

- 7. Integrate and evaluate content presented in diverse formats and media, including visually and quantitatively, as well as in words.\*
- 8. Delineate and evaluate the argument and specific claims in a text, including the validity of the reasoning as well as the relevance and sufficiency of the evidence.
- 9. Analyze how two or more texts address similar themes or topics in order to build knowledge or to compare the approaches the authors take.

## Range of Reading and Level of Text Complexity

10. Read and comprehend complex literary and informational texts independently and proficiently.

'Please see "Research to Build and Present Knowledge" in Writing for additional standards relevant to gathering, assessing, and applying information from print and digital sources.

## Note on range and content of student reading

Reading is critical to building knowledge in history/social studies as well as in science and technical subjects. College and career ready reading in these fields requires an appreciation of the norms and conventions of each discipline, such as the kinds of evidence used in history and science; an understanding of domain-specific words and phrases; an attention to precise details; and the capacity to evaluate intricate arguments, synthesize complex information, and follow detailed descriptions of events and concepts. In history/social studies, for example, students need to be able to analyze, evaluate, and differentiate primary and secondary sources. When reading scientific and technical texts, students need to be able to gain knowledge from challenging texts that often make extensive use of elaborate diagrams and data to convey information and illustrate concepts. Students must be able to read complex informational texts in these fields with independence and confidence because the vast majority of reading in college and workforce training programs will be sophisticated nonfiction. It is important to note that these Reading standards are meant to complement the specific content demands of the disciplines, not replace them.



The standards below begin at grade 6; standards for K-5 reading in history/social studies, science, and technical subjects are integrated into the K-5 Reading standards. The CCR anchor standards and high school standards in literacy work in tandem to define college and career readiness expectations—the former providing broad standards, the latter providing additional specificity.

	Grades 6-8 students:		Grades 9-10 students:		Grades 11-12 students:
Ke	y Ideas and Details				
1.	Cite specific textual evidence to support analysis of primary and secondary sources.	1.	Cite specific textual evidence to support analysis of primary and secondary sources, attending to such features as the date and origin of the information.	1.	Cite specific textual evidence to support analysis of primary and secondary sources, connecting insights gained from specific details to an understanding of the text as a whole.
2.	Determine the central ideas or information of a primary or secondary source; provide an accurate summary of the source distinct from prior knowledge or opinions.	2.	Determine the central ideas or information of a primary or secondary source; provide an accurate summary of how key events or ideas develop over the course of the text.	2.	Determine the central ideas or information of a primary or secondary source; provide an accurate summary that makes clear the relationships among the key details and ideas.
3.	Identify key steps in a text's description of a process related to history/social studies (e.g., how a bill becomes law, how interest rates are raised or lowered).	3.	Analyze in detail a series of events described in a text; determine whether earlier events caused later ones or simply preceded them.	3.	Evaluate various explanations for actions or events and determine which explanation best accords with textual evidence, acknowledging where the text leaves matters uncertain.
Cra	oft and Structure				
4.	Determine the meaning of words and phrases as they are used in a text, including vocabulary specific to domains related to history/social studies.	4.	Determine the meaning of words and phrases as they are used in a text, including vocabulary describing political, social, or economic aspects of history/social studies.	4.	Determine the meaning of words and phrases as they are used in a text, including analyzing how an author uses and refines the meaning of a key term over the course of a text (e.g., how Madison defines faction in Federalist No. 10).
5.	Describe how a text presents information (e.g., sequentially, comparatively, causally).	5.	Analyze how a text uses structure to emphasize key points or advance an explanation or analysis.	5.	Analyze in detail how a complex primary source is structured, including how key sentences, paragraphs, and larger portions of the text contribute to the whole.
6.	Identify aspects of a text that reveal an author's point of view or purpose (e.g., loaded language, inclusion or avoidance of particular facts).	6.	Compare the point of view of two or more authors for how they treat the same or similar topics, including which details they include and emphasize in their respective accounts.	6.	Evaluate authors' differing points of view on the same historical event or issue by assessing the authors' claims, reasoning, and evidence.
Int	egration of Knowledge and Ideas				
7.	Integrate visual information (e.g., in charts, graphs, photographs, videos, or maps) with other information in print and digital texts.	7.	Integrate quantitative or technical analysis (e.g., charts, research data) with qualitative analysis in print or digital text.	7.	Integrate and evaluate multiple sources of information presented in diverse formats and media (e.g., visually, quantitatively, as well as in words) in order to address a question or solve a problem.
8.	Distinguish among fact, opinion, and reasoned judgment in a text.	8.	Assess the extent to which the reasoning and evidence in a text support the author's claims.	8.	Evaluate an author's premises, claims, and evidence by corroborating or challenging them with other information.
9.	Analyze the relationship between a primary and secondary source on the same topic.	9.	Compare and contrast treatments of the same topic in several primary and secondary sources.	9.	Integrate information from diverse sources, both primary and secondary, into a coherent understanding of an idea or event, noting discrepancies among sources.
Rai	nge of Reading and Level of Text Complexit	у			
10.	By the end of grade 8, read and comprehend history/social studies texts in the grades 6-8 text complexity band independently and proficiently.	10.	By the end of grade 10, read and comprehend history/social studies texts in the grades 9-10 text complexity band independently and proficiently.	10.	By the end of grade 12, read and comprehend history/social studies texts in the grades 11-CCR text complexity band independently and proficiently.

	Grades 6-8 students:		Grades 9-10 students:		Grades 11-12 students:
Ke	y Ideas and Details				
1.	Cite specific textual evidence to support analysis of science and technical texts.	1.	Cite specific textual evidence to support analysis of science and technical texts, attending to the precise details of explanations or descriptions.	1.	Cite specific textual evidence to support analysis of science and technical texts, attending to important distinctions the author makes and to any gaps or inconsistencies in the account.
2.	Determine the central ideas or conclusions of a text; provide an accurate summary of the text distinct from prior knowledge or opinions.	2.	Determine the central ideas or conclusions of a text; trace the text's explanation or depiction of a complex process, phenomenon, or concept; provide an accurate summary of the text.	2.	Determine the central ideas or conclusions of a text; summarize complex concepts, processes, or information presented in a text by paraphrasing them in simpler but still accurate terms.
3.	Follow precisely a multistep procedure when carrying out experiments, taking measurements, or performing technical tasks.	3.	Follow precisely a complex multistep procedure when carrying out experiments, taking measurements, or performing technical tasks, attending to special cases or exceptions defined in the text.	3.	Follow precisely a complex multistep procedure when carrying out experiments, taking measurements, or performing technical tasks; analyze the specific results based on explanations in the text.
Cr	aft and Structure				
4.	Determine the meaning of symbols, key terms, and other domain-specific words and phrases as they are used in a specific scientific or technical context relevant to <i>grades 6-8 texts and topics</i> .	4.	Determine the meaning of symbols, key terms, and other domain-specific words and phrases as they are used in a specific scientific or technical context relevant to <i>grades 9-10 texts and topics</i> .	4.	Determine the meaning of symbols, key terms, and other domain-specific words and phrases as they are used in a specific scientific or technical context relevant to <i>grades 11–12 texts and topics</i> .
5.	Analyze the structure an author uses to organize a text, including how the major sections contribute to the whole and to an understanding of the topic.	5.	Analyze the structure of the relationships among concepts in a text, including relationships among key terms (e.g., <i>force, friction, reaction force, energy</i> ).	5.	Analyze how the text structures information or ideas into categories or hierarchies, demonstrating understanding of the information or ideas.
6.	Analyze the author's purpose in providing an explanation, describing a procedure, or discussing an experiment in a text.	6.	Analyze the author's purpose in providing an explanation, describing a procedure, or discussing an experiment in a text, defining the question the author seeks to address.	6.	Analyze the author's purpose in providing an explanation, describing a procedure, or discussing an experiment in a text, identifying important issues that remain unresolved.
Int	egration of Knowledge and Ideas				
7.	Integrate quantitative or technical information expressed in words in a text with a version of that information expressed visually (e.g., in a flowchart, diagram, model, graph, or table).	7.	Translate quantitative or technical information expressed in words in a text into visual form (e.g., a table or chart) and translate information expressed visually or mathematically (e.g., in an equation) into words.	7.	Integrate and evaluate multiple sources of information presented in diverse formats and media (e.g., quantitative data, video, multimedia) ir order to address a question or solve a problem.
8.	Distinguish among facts, reasoned judgment based on research findings, and speculation in a text.	8.	Assess the extent to which the reasoning and evidence in a text support the author's claim or a recommendation for solving a scientific or technical problem.	8.	Evaluate the hypotheses, data, analysis, and conclusions in a science or technical text, verifying the data when possible and corroborating or challenging conclusions with other sources of information.
9.	Compare and contrast the information gained from experiments, simulations, video, or multimedia sources with that gained from reading a text on the same topic.	9.	Compare and contrast findings presented in a text to those from other sources (including their own experiments), noting when the findings support or contradict previous explanations or accounts.	9.	Synthesize information from a range of sources (e.g., texts, experiments, simulations) into a coherent understanding of a process, phenomenor or concept, resolving conflicting information when possible.
Ra	nge of Reading and Level of Text Complexit	у			
10.	By the end of grade 8, read and comprehend science/technical texts in the grades 6-8 text complexity band independently and proficiently.	10.	By the end of grade 10, read and comprehend science/technical texts in the grades 9-10 text complexity band independently and proficiently.	10.	By the end of grade 12, read and comprehend science/technical texts in the grades 11-CCR text complexity band independently and proficiently.

#### College and Career Readiness Anchor Standards for Writing

The grades 6-12 standards on the following pages define what students should understand and be able to do by the end of each grade span. They correspond to the College and Career Readiness (CCR) anchor standards below by number. The CCR and grade-specific standards are necessary complements—the former providing broad standards, the latter providing additional specificity—that together define the skills and understandings that all students must demonstrate.

#### **Text Types and Purposes\***

- 1. Write arguments to support claims in an analysis of substantive topics or texts using valid reasoning and relevant and sufficient evidence.
- 2. Write informative/explanatory texts to examine and convey complex ideas and information clearly and accurately through the effective selection, organization, and analysis of content.
- 3. Write narratives to develop real or imagined experiences or events using effective technique, well-chosen details and well-structured event sequences.

#### **Production and Distribution of Writing**

- 4. Produce clear and coherent writing in which the development, organization, and style are appropriate to task, purpose, and audience.
- 5. Develop and strengthen writing as needed by planning, revising, editing, rewriting, or trying a new approach.
- 6. Use technology, including the Internet, to produce and publish writing and to interact and collaborate with others.

#### Research to Build and Present Knowledge

- 7. Conduct short as well as more sustained research projects based on focused questions, demonstrating understanding of the subject under investigation.
- 8. Gather relevant information from multiple print and digital sources, assess the credibility and accuracy of each source, and integrate the information while avoiding plagiarism.
- 9. Draw evidence from literary or informational texts to support analysis, reflection, and research.

#### Range of Writing

10. Write routinely over extended time frames (time for research, reflection, and revision) and shorter time frames (a single sitting or a day or two) for a range of tasks, purposes, and audiences.

#### \*These broad types of writing include many subgenres. See Appendix A for definitions of key writing types.

### Note on range and content of student writing

For students, writing is a key means of asserting and defending claims, showing what they know about a subject, and conveying what they have experienced, imagined, thought, and felt. To be college and career ready writers, students must take task, purpose, and audience into careful consideration, choosing words, information, structures, and formats deliberately. They need to be able to use technology strategically when creating, refining, and collaborating on writing. They have to become adept at gathering information, evaluating sources, and citing material accurately. reporting findings from their research and analysis of sources in a clear and cogent manner. They must have the flexibility, concentration, and fluency to produce high-quality firstdraft text under a tight deadline and the capacity to revisit and make improvements to a piece of writing over multiple drafts when circumstances encourage or require it. To meet these goals, students must devote significant time and effort to writing, producing numerous pieces over short and long time frames throughout the year.



The standards below begin at grade 6; standards for K-5 writing in history/social studies, science, and technical subjects are integrated into the K-5 Writing standards. The CCR anchor standards and high school standards in literacy work in tandem to define college and career readiness expectations—the former providing broad standards, the latter providing additional specificity.

#### **Grades 6-8 students:**

#### **Grades 9-10 students:**

#### **Grades 11-12 students:**

#### **Text Types and Purposes**

- 1. Write arguments focused on *discipline-specific* content.
  - a. Introduce claim(s) about a topic or issue, acknowledge and distinguish the claim(s) from alternate or opposing claims, and organize the reasons and evidence logically.
  - Support claim(s) with logical reasoning and relevant, accurate data and evidence that demonstrate an understanding of the topic or text, using credible sources.
  - Use words, phrases, and clauses to create cohesion and clarify the relationships among claim(s), counterclaims, reasons, and evidence.
  - d. Establish and maintain a formal style.
  - e. Provide a concluding statement or section that follows from and supports the argument presented.

- 1. Write arguments focused on *discipline-specific* content.
  - a. Introduce precise claim(s), distinguish the claim(s) from alternate or opposing claims, and create an organization that establishes clear relationships among the claim(s), counterclaims, reasons, and evidence.
  - b. Develop claim(s) and counterclaims fairly, supplying data and evidence for each while pointing out the strengths and limitations of both claim(s) and counterclaims in a discipline-appropriate form and in a manner that anticipates the audience's knowledge level and concerns.
  - c. Use words, phrases, and clauses to link the major sections of the text, create cohesion, and clarify the relationships between claim(s) and reasons, between reasons and evidence, and between claim(s) and counterclaims.
  - d. Establish and maintain a formal style and objective tone while attending to the norms and conventions of the discipline in which they are writing.
  - e. Provide a concluding statement or section that follows from or supports the argument presented.

- Write arguments focused on discipline-specific content.
  - a. Introduce precise, knowledgeable claim(s), establish the significance of the claim(s), distinguish the claim(s) from alternate or opposing claims, and create an organization that logically sequences the claim(s), counterclaims, reasons, and evidence.
  - Develop claim(s) and counterclaims fairly and thoroughly, supplying the most relevant data and evidence for each while pointing out the strengths and limitations of both claim(s) and counterclaims in a discipline-appropriate form that anticipates the audience's knowledge level, concerns, values, and possible biases.
  - c. Use words, phrases, and clauses as well as varied syntax to link the major sections of the text, create cohesion, and clarify the relationships between claim(s) and reasons, between reasons and evidence, and between claim(s) and counterclaims.
  - d. Establish and maintain a formal style and objective tone while attending to the norms and conventions of the discipline in which they are writing.
  - e. Provide a concluding statement or section that follows from or supports the argument presented.

### Writing Standards for Literacy in History/Social Studies, Science, and Technical Subjects 6-12



(See note; not applicable as a separate

requirement)

	Grades 6-8 students:		Grades 9-10 students:		Grades 11-12 students:		
Гехt	Types and Purposes (continued)						
t	Write informative/explanatory texts, including he narration of historical events, scientific procedures/ experiments, or technical processes.	2.	Write informative/explanatory texts, including the narration of historical events, scientific procedures/ experiments, or technical processes.	2.	Write informative/explanatory texts, including the narration of historical events, scientific procedures/ experiments, or technical processes.		
a.	i. Introduce a topic clearly, previewing what is to follow; organize ideas, concepts, and information into broader categories as appropriate to achieving purpose; include formatting (e.g., headings), graphics (e.g., charts, tables), and multimedia when useful to aiding comprehension.	concep connect format figures aiding	<ul> <li>a. Introduce a topic and organize ideas, concepts, and information to make important connections and distinctions; include formatting (e.g., headings), graphics (e.g., figures, tables), and multimedia when useful to aiding comprehension.</li> <li>b. Develop the topic with well-chosen, relevant,</li> </ul>		<ul> <li>a. Introduce a topic and organize complex ideas, concepts, and information so that each new element builds on that which precedes it to create a unified whole; include formatting (e.g., headings), graphics (e.g., figures, tables), and multimedia when useful to aiding comprehension.</li> </ul>		
	<ul> <li>Develop the topic with relevant, well-chosen facts, definitions, concrete details, quotations, or other information and examples.</li> </ul>		and sufficient facts, extended definitions, concrete details, quotations, or other information and examples appropriate to the		<ul> <li>Develop the topic thoroughly by selecting the most significant and relevant facts, extended definitions, concrete details, quotations, or other information and examples appropriate to</li> </ul>		
C	<ul> <li>Use appropriate and varied transitions to create cohesion and clarify the relationships among ideas and concepts.</li> </ul>		<ul><li>audience's knowledge of the topic.</li><li>c. Use varied transitions and sentence structures to link the major sections of the text, create</li></ul>		the audience's knowledge of the topic.  c. Use varied transitions and sentence structures		
c	d. Use precise language and domain-specific vocabulary to inform about or explain the			cohesion, and clarify the relationships among ideas and concepts.		to link the major sections of the text, create cohesion, and clarify the relationships among	
e	topic.  Establish and maintain a formal style and objective tone.		<ul> <li>d. Use precise language and domain-specific vocabulary to manage the complexity of the topic and convey a style appropriate to</li> </ul>	C	complex ideas and concepts.  d. Use precise language, domain-specific vocabulary and techniques such as metaphor		
f.	<ol> <li>Provide a concluding statement or section that follows from and supports the information or explanation presented.</li> </ol>	expertise of e. Establish and objective tor		е	the discipline and context as well as to the expertise of likely readers.  e. Establish and maintain a formal style and objective tone while attending to the norms		simile, and analogy to manage the complexity of the topic; convey a knowledgeable stance in a style that responds to the discipline and context as well as to the expertise of likely
			and conventions of the discipline in which they		readers. e. Provide a concluding statement or section		
			f. Provide a concluding statement or section that follows from and supports the information or explanation presented (e.g., articulating implications or the significance of the topic).		that follows from and supports the information or explanation provided (e.g., articulating implications or the significance of the topic).		

Note: Students' narrative skills continue to grow in these grades. The Standards require that students be able to incorporate narrative elements effectively into arguments and informative/explanatory texts. In history/social studies, students must be able to incorporate narrative accounts into their analyses of individuals or events of historical import. In science and technical subjects, students must be able to write precise enough descriptions of the step-by-step procedures they use in their investigations or technical work that others can replicate them and (possibly) reach the same results.

(See note; not applicable as a separate

requirement)

(See note; not applicable as a separate

requirement)

### Writing Standards for Literacy in History/Social Studies, Science, and Technical Subjects 6-12

	Grades 6-8 students:		Grades 9-10 students:		Grades 11-12 students:
Pro	oduction and Distribution of Writing				
4.	Produce clear and coherent writing in which the development, organization, and style are appropriate to task, purpose, and audience.	4.	Produce clear and coherent writing in which the development, organization, and style are appropriate to task, purpose, and audience.	4.	Produce clear and coherent writing in which the development, organization, and style are appropriate to task, purpose, and audience.
5.	With some guidance and support from peers and adults, develop and strengthen writing as needed by planning, revising, editing, rewriting, or trying a new approach, focusing on how well purpose and audience have been addressed.	5.	Develop and strengthen writing as needed by planning, revising, editing, rewriting, or trying a new approach, focusing on addressing what is most significant for a specific purpose and audience.	5.	Develop and strengthen writing as needed by planning, revising, editing, rewriting, or trying a new approach, focusing on addressing what is most significant for a specific purpose and audience.
6.	Use technology, including the Internet, to produce and publish writing and present the relationships between information and ideas clearly and efficiently.	6.	Use technology, including the Internet, to produce, publish, and update individual or shared writing products, taking advantage of technology's capacity to link to other information and to display information flexibly and dynamically.	6.	Use technology, including the Internet, to produce, publish, and update individual or shared writing products in response to ongoing feedback, including new arguments or information.
Re	search to Build and Present Knowledge				
7.	Conduct short research projects to answer a question (including a self-generated question), drawing on several sources and generating additional related, focused questions that allow for multiple avenues of exploration.	7.	Conduct short as well as more sustained research projects to answer a question (including a self-generated question) or solve a problem; narrow or broaden the inquiry when appropriate; synthesize multiple sources on the subject, demonstrating understanding of the subject under investigation.	7.	Conduct short as well as more sustained research projects to answer a question (including a self-generated question) or solve a problem; narrow or broaden the inquiry when appropriate; synthesize multiple sources on the subject, demonstrating understanding of the subject under investigation.
8.	Gather relevant information from multiple print and digital sources, using search terms effectively; assess the credibility and accuracy of each source; and quote or paraphrase the data and conclusions of others while avoiding plagiarism and following a standard format for citation.	8.	Gather relevant information from multiple authoritative print and digital sources, using advanced searches effectively; assess the usefulness of each source in answering the research question; integrate information into the text selectively to maintain the flow of ideas, avoiding plagiarism and following a standard format for citation.	8.	Gather relevant information from multiple authoritative print and digital sources, using advanced searches effectively; assess the strengths and limitations of each source in terms of the specific task, purpose, and audience; integrate information into the text selectively to maintain the flow of ideas, avoiding plagiarism and overreliance on any one source and following a standard format for citation.
9.	Draw evidence from informational texts to support analysis reflection, and research.	9.	Draw evidence from informational texts to support analysis, reflection, and research.	9.	Draw evidence from informational texts to support analysis, reflection, and research.
Ra	nge of Writing				
10.	Write routinely over extended time frames (time for reflection and revision) and shorter time frames (a single sitting or a day or two) for a range of discipline-specific tasks, purposes, and audiences.	10.	Write routinely over extended time frames (time for reflection and revision) and shorter time frames (a single sitting or a day or two) for a range of discipline-specific tasks, purposes, and audiences.	10.	Write routinely over extended time frames (time for reflection and revision) and shorter time frames (a single sitting or a day or two) for a range of discipline-specific tasks, purposes, and audiences.


# Writing in the Common Core

- 1. argumentative writing
- 2. informational/explanatory writing
- 3. narrative writing



WRITING


- 1. evidence
- 2. comprehension
- 3. connection
- 4. source
- 5. word
- 6. technology
- 7. conventions
- 8. reader
- 9. structure



- 1. evidence evidence, argument, claim, analysis, fact, conclude, compare/contrast, research
- comprehensionmeaning, context, comprehend
- 3. connection connection, link, discussion
- 4. source multiple, media, extended, source
- 5. word words, phrases, syntax

- 6. technology technology, digital media
- 7. conventions conventions, punctuation, spelling
- 8. reader reader, purpose
- 9. structure sequence, character, theme, technique

- 1. evidence
- 2. comprehension
- 3. connection
- 4. source
- 5. word
- 6. technology
- 7. conventions
- 8. reader
- 9. structure



## Performance Assessments


- 1. evidence
- 2. comprehension
- 3. connection
- 4. source
- 5. word
- 6. technology
- 7. conventions
- 8. reader
- 9. structure



ASSESSMENT

## Unit Assessments

- 1. evidence
- 2. comprehension
- 3. connection
- 4. source
- 5. word
- 9. structure



ASSESSMENT



RESPONSIBILITY
REQUIRES
ACTION

Responsibility is the active side of morality: doing what I should do, doing what I say I will do, doing what is best for everybody; especially doing the one thing I should be doing right now.

the practice of Responsibility

living life with responsibility every day



CHANGE REQUIRES EFFORT Change is possible.
Change requires three things; a vision, a plan, and effort. It requires changing bad habits to good habits. It requires effort even when I don't feel like working. It requires taking one step at a time.

the practice of Moderation

living life with dignity and moderation



LEADERSHIP
REQUIRES
ENGAGEMENT

Leaders develop and dedicate their talents to promote the common good. This is where they choose to spend their time and effort, Leadership requires positive civic engagement. It is making sure that the communities I am part of are better because I am in them. And that I am better because of the communities I choose to be part of.

engaging life fully for the common good



**JUSTICE** 

There are things I can not say or do to myself, any other person, or the planet because justice demands it. The actions I take and the decisions I make must respect the rights of all.

the practice of Justice

living out justice for all people and the earth



COURAGE REQUIRES FORTITUDE

Courage is risk for a reason, not risk for a thrill; courage requires I moderate my impulses and emotions. Courage leads me to consider the heroic journey in which people live for purposes bigger than themselves and their wants and needs.

practice of Fortitude

living with courage and commitment



INTEGRITY REQUIRES WHOLENESS

Integrity requires that the way I live my life is whole, entire, undivided, sound, coherent and principled. Integrity moves me to do difficult and new things not just easy and accustomed things.

the practice of Planning

living out integrity and reflective justice

## CBL Update 2013:

Integrating Character Education, the English Language Arts, and Social Studies for the High School, with the Common Core State Standards

Shifts Reflected in the CBL Leadership Program





### Traditional Programs

- Value themed character building English language arts program using California standards and Recommended Readings in Literature.
- High School and Middle School Program
   [grades 6-12] with daily detailed daily lesson
   plans [90 minute lessons] and support on
   the web.
- High School social studies program in World History and United States History.

# Character Based Literacy

	Requires Action	Requires Effort	Requires Restraint	Requires Moderation	Requires Wholeness
CHARACTER B A S E D					
	1 <sup>st</sup> Quarter	2 <sup>nd</sup> Quarter	3 <sup>rd</sup> Quarter	4 <sup>th</sup> Quarter	5 <sup>th</sup> Quarter
LITERACY	Fall	Fall	Spring	Spring	Summer
PROGRAM	1-9	10-18	19-27	28-36	variable
	August September	November December	January February	April May	June July
	October	January	March	June	August

### Shifts 2013-14

CBL Leadership, six units of six weeks written to common core standards

Global Studies 9-10

American Studies 11-12

CBL Independent Studies

Schools can mix and match

CBL Traditional

CBL Leadership


CBL Independent Studies

### **Next Shifts**

CBL Re-Mix, menu of novels written to common core standards Floating Units Wider mix of literature CBL Traditional, written to common core standards CBL Leadership, six units of six weeks written to common core standards **CBL** Independent Studies Schools can mix and match CBL Traditional **CBL** Leadership **CBL** Independent Studies Re-Mix

## The New Options

- 1. CBL Leadership is organized around the content and themes of the world history and U.S. history program utilizing 6 chronological themes [the current 5 plus a leadership as civic engagement theme].
- 2. CBL Independent Studies presents a subset of CBL Leadership in independent study packets for independent study, rural, small school, and home schooling settings.



Character Education at the Markkula Center for Applied Ethics
ethics programs for communities that learn, live, pray, or work together
www.scu.edu/character

## PRREE Lesson Plan Format: Into, Through and Beyond a Text

P	R	R	E	E
PREPARE	READ	RESPOND	EXPLORE	EXTEND
1. Background Build a context for the ideas, places, persons, or events in	3. Review Review the most important timeline events from the	5. Timeline Agree on the most important events in today's reading, and	7. Activity Explore the reading with a visual or oral language activity.	10. Write Every student writes a short product from today's prompt to
today's reading.  2. Wordwall	beginning .  4. Read	list 3-5 on the timeline.	8. Discussion Prompt in depth	theme.
Add five words to the wordwall after explicit instruction and practice.	Read the selection for today.	6. Map Add to an ongoing map, chart, or other graphic organizer.	discussion with questions from the 9 territories.	11. Close Close by extending today's lesson to life and the world
			9. Analysis Analyze the key paragraph closely.	

# What is most important if time is short? Character Education at the Markkula Center for Applied Ethics of the Mark

ethics programs for communities that learn, live, pray, or work together

www.scu.edu/character

Character Based Literacy

PRREE Lesson Plan Format: Into, Through and Beyond a Text

Markkula Center for Applied Ethics at Santa Clara University

P	R	R	E	E
PREPARE	READ	RESPOND	EXPLORE	EXTEND
1. Background	3. Review	5. Timeline	7. Activity	10. Write
Build a context for	Review the most	Agree on the most	Explore the reading	Every student writes
the ideas, places,	important timeline	important events in	with a visual or oral	a short product from
persons, or events in	events from the	today's reading, and	language activity.	today's prompt to
today's reading.	beginning .	list 3-5 on the		connect to the unit
		timeline.	8. Discussion	theme.
2. Wordwall	4. Read		Prompt in depth	
Add five words to the	Read the selection	<u>6. Map</u>	discussion with	11. Close
wordwall after	for today.	Add to an ongoing	questions from the 9	Close by extending
explicit instruction		map, chart, or other	territories.	today's lesson to life
and practice.		graphic organizer.		and the world
			9. Analysis	
			Analyze the key	
			paragraph closely.	

# What is most important if time is short? Character Education at the Markkula Center for Applied Ethics of this programs for communities that learn live prove on work together

ethics programs for communities that learn, live, pray, or work together

WWW.scu.edu/character

Character Based Literacy

PRREE Lesson Plan Format: Into, Through and Beyond a Text

Markkula Center for Applied Ethics at Santa Clara University

P	R	R	E	E
<b>PREPARE</b>	READ	RESPOND	<b>EXPLORE</b>	EXTEND
1. Background	3. Review	5. Timeline	7. Activity	10. Write
Build a context for	Review the most	Agree on the most	Explore the reading	Every student writes
the ideas, places,	important timeline	important events in	with a visual or oral	a short product from
persons, or events in	events from the	today's reading, and	language activity.	today's prompt to
today's reading.	beginning .	list 3-5 on the		connect to the unit
		timeline.	8. Discussion	theme.
2. Wordwall	4. Read		Prompt in depth	
Add m words to the	Read n selection	<u>6. Map</u>	discussion with	<u>11. Close</u>
wordy all after	for toda	Add to an ongoing	questions from the 9	Close by extending
explicit instruction		map, chart, or other	territories.	today's lesson to life
and practice.		graphic organizer.		and the world
			9. Arta sis	
			Analyze the key	
			paragraph closely.	

# What is most important if time is short? Character Education at the Markkula Center for Applied Ethics of the Mark

ethics programs for communities that learn, live, pray, or work together

www.scu.edu/character

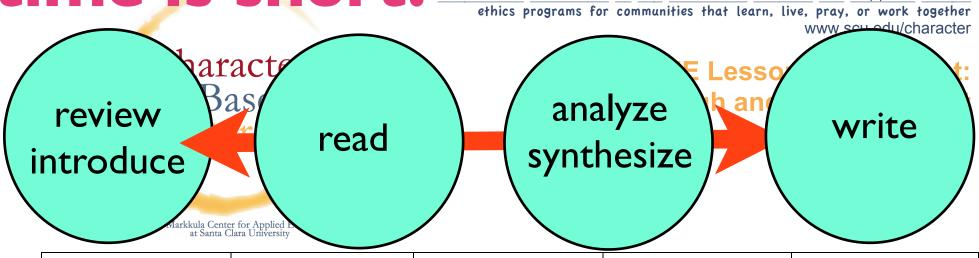
Character Based Literacy

PRREE Lesson Plan Format: Into, Through and Beyond a Text

Markkula Center for Applied Ethics at Santa Clara University

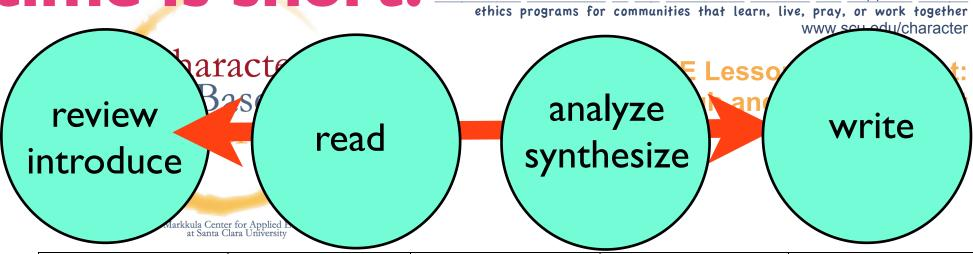
P	R	R	E	E
PREPARE	READ	RESPOND	EXPLORE	EXTEND
1. Background Build a context for the ide is places, persons, or events in today's reading.	3. Review the most important timeline events from the beginning .	Agree chick most important events in today's reading, and list 3-5 on the	7. Act v y Explo 3 he reading with a visual or oral language activity.	Every student writes a short product from today's prompt to connect to the unit
2. Wordwall Add from words to the wordwall after explicit instruction and practice.	4. Read Read In selection for toda	6. Map Add b an Ingoing map char, or other graphic organizer.	8. Disc ssion Promptin depth discussion with questions from the 9 territories.  9. Analyze the key paragraph closely.	theme.  11. Cose Close by extending today's lesson to life and the world

# What is most important if time is short? Character Education at the Markkula Center for Applied Ethics at his programs for communities that learn live programs are work together.



P	R	R	E	E
<b>PREPARE</b>	READ	RESPOND	<b>EXPLORE</b>	EXTEND
1. Background	3. Review	5. Timetine	7. Act v v	<u>10. Write</u>
Build a ntext for	Review the most	5. Timetine Agree the most	Explo e ne reading	Every student writes
the ide is places,	important timeline	important events in	with a visual or oral	a short product from
persons, or events in	events from the	today's reading, and	language activity.	today's prompt to
today's reading.	beginning .	list 3-5 on the		connect to the unit
		timeline.	8. Disc ssion	theme.
2. Wordwall	4. Read		Prompin depth	
Add m words to the	Read n selection	6. Map	discussion with	11. C <u>bse</u>
wordy all after	for toda	Add an Ingoing	questions from the 9	Close by extending
explicit instruction		map char, or other	territories.	today's lesson to life
and practice.		graphic organizer.		and the world
			9. Artalesis	
			Analyze the key	
			paragraph closely.	

# What is most important if time is short? Character Education at the Markkula Center for Applied Ethics of this programs for communities that learn live programs are work together.



P	R	R	Ε	Ε
PREPARE	READ	RESPOND	EXPLORE	EXTEND
1. Background	3. Review	5. Timetine	7. Act v y	10. Write
Build a pontext for	Review the most	5. Timetine Agree the most	Explo the reading	Every student writes
the ide is places,	important timeline	important events in	with a visual or oral	a short product from
persons, or events in	events from the	today's reading, and	language activity.	today's prompt to
today's reading.	beginning .	list 3-5 on the		connect to the unit
		timeline.	8. Disc ssion	theme.
2. Wordwall	4. Read		Prompun depth	
Add words to the		<u>6. Map</u>	discussion with	11. C ose
wordy all after	for toda	Add an Ingoing	questions from the 9	Close by extending
explicit instruction		map char, or other	territories.	today's lesson to life
and practice.		graphic organizer.		and the world
			9. Arialesis	
			Analyze the key	
			paragraph closely.	