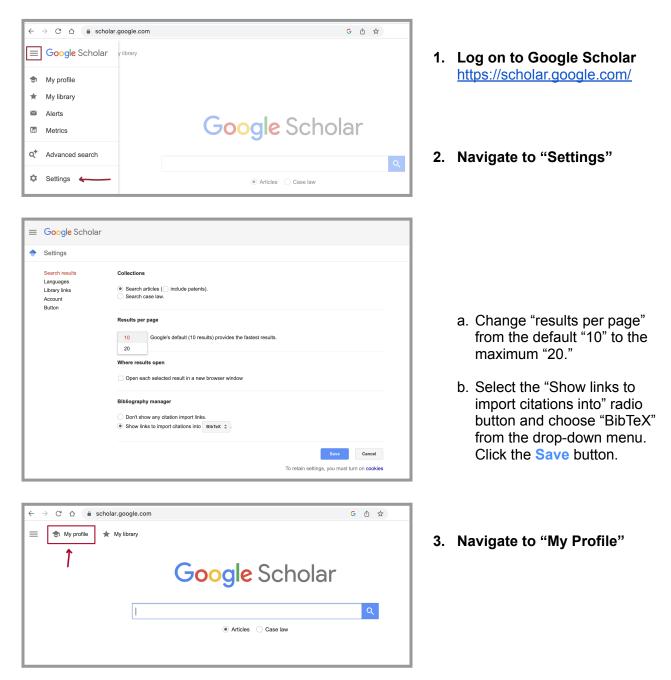
## Importing Publication Citations from Google Scholar into Interfolio

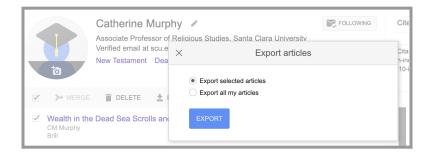
#### Instructions for Faculty

Citations can be exported from Google Scholar and imported into your Interfolio Faculty180 activities. Interfolio takes care of moving the elements of each citation into the appropriate field (author, title, journal, etc.), and flags possible duplicate entries for your attention. You can adjust each citation as necessary, and upload a copy of the publication.

### PART 1 - Export Your Publication Citations from Google Scholar



10	Verified email a	essor of Religi at scu.edu	ous Studies, <u>Santa Clara University</u> Scrolls economics in the Second T	F F	OLLOWING
>> MERGE	E DELETE	EXPORT	]		
Wealth in the D CM Murphy Brill	Dead Sea Scrol	BibTeX EndNote	mran Community	172	2002
The Disposition CM Murphy Revue de Qumrân		RefMan CSV	Document" Tradition	6	1999
Introduction: TH C Murphy, M Gros Dead Sea Discove	sman	crolls in the P	opular Imagination	4	2005

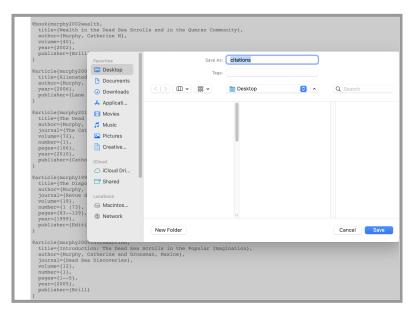


# 4. Select the citations you would like to export

- a. Check the boxes to the left of the citations you would like to export.
- b. Click the "EXPORT" link in the gray toolbar, and select "BibTeX" for the export format.
- c. Select "Export selected articles" and click the Export button.

## 5. Save the .txt file on your computer

Right-click on the citation page to bring up the browser menu, and select "Save As." Choose a location on your computer for the saved file.



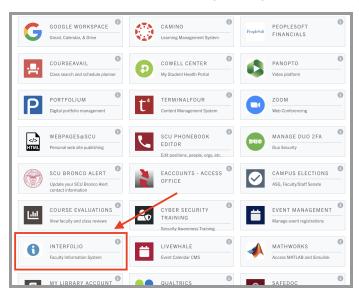
### PART 2 - Import Your Citations into Interfolio

### There are two ways to log on to Interfolio

1. Interfolio: https://www.scu.edu/interfolio

Click the Partner Institution button.	Sign In Sign in with email Email * Cr sign in with: Partner Institution C Google Parener Institution C Google Parener Institution C Google Parener Institution Parener
Search for "Santa Clara University" and click the Sign In button.	Sign in through your institution If your institution has partnered with Interfolio to provide Single Sign-On, search for your institution name in the box below. Santa Clara University Q Sign In
Log in with your single sign-on credentials.	Login to Interfolio, Inc.         Event         Event         Event         Statistical databased on some the committees that some higher ed. It supports peer review by distributions that databased on, so scholars are better prepared to the higher ed.         Statistical databased on some the committees that some higher ed.         Passend       e.g. Bloome         Login         Passend       Passend are case sensitive

2. Click on the Interfolio tile on your MySCU SSO page.

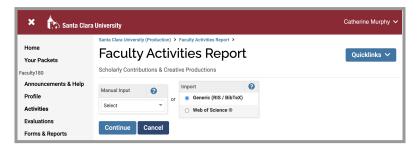


🗙 👘 Santa Clara	University	Catherine Murphy 🗸
Home Your Packets Faculty180 Announcements & Help Profile	My Tasks () 1 Urread Tasks	O Read Tasks
Activities Evaluations Forms & Reports Vitas & Biosketches Find Colleagues Account Access	Title One or more users have submitted an FAQ. FAQ	Due Date
Account Access Administration Review, Promotion & Tenure Cases Templates Administration Reports Users & Groups	Add Activity Select from the dropdown list to create a record of your professional activities. Select.	Import Activities Import your scholarly contributions and creative productions from academic sources. Import

# 1. Import Activities on your home page

Find the "Import Activities" section on your "Home" dashboard, and click Import.

If this page does not automatically open, click on the "Home" tab at the top of the left navigation bar.



2. Select "Generic (RIS / BibTeX)" from the Import menu and click Continue

Import Citations	
	* Indicates required field
1 Citation Select RIS Format* ✓ BibTeX 2 Citation Data	
Import*      File      Copied Text	
File* Choose File No file chosen	
Save Cancel	

- 3. Select "BibTeX" from Citation Format menu
- 4. Select "File" in the Citation Data menu and navigate to the .txt file you saved earlier
- 5. Click Save

port Citatio	ons			
Select / Jnselect 🔺	Туре ^	Title ^	Journal ^	Year Published
*	Journal Publication	Piecing Together the Past		1995
~	Journal Publication	The Dead Sea Scrolls and the Hasmonean State	The Catholic Biblical Quarterly	2010
*	Journal Publication	Introduction: The Dead Sea Scrolls in the Popular Imagination	Dead Sea Discoveries	2005
<b>*</b>	Journal Publication	The Disposition of Wealth in the "Damascus Document" Tradition	Revue de Qumr\^an	1999
*	Book	The disposition of wealth in the literature and practice of the Qumran community and its relevance for the study of the New Testament		1999
<b>*</b>	Book	Wealth in the Dead Sea Scrolls and in the Qumran Community		2002

6. Select the citations you would like to import, and click Import Selected

וסקי	t Re	sults						Quicklinks 🗸
Imported A	Activity C	ounts						
Total Activi	ties Imp	orted Activities	Duplicate	Activities	Exact Duplicate Activities	5		
-	6		1		0			
7 Duplicate								
7 Duplicate / Complete	Activities	; rted Activity		Existing	Activity	% Match ^	View	Actions

My Tasks 💈	Search
<b>2</b> Unread Tasks	<b>O</b> Read Tasks
Title	Due Date
Assign Activity Classifications for Imported Scholarly Works Activity Input	5

Santa Clara University (Production) >				
Add Required Activity Information			Quicklink	s 🗸
Update these imported activities to ensure that all data is captured for the institution, as well as making sure all of your work is	s present while gener	ating vitas or bioske	tches.	
Title ^	Туре 🗢	Year Published	Source	Action
Piecing Together the Past	Journal Publication	1995	BibTex Import on March 27, 2023	Add
The Dead Sea Scrolls and the Hasmonean State	Journal Publication	2010	BibTex Import on March 27, 2023	Add
The Disposition of Wealth in the ",Damascus Document", Tradition	Journal Publication	1999	BibTex Import on March 27, 2023	Add
The disposition of wealth in the literature and practice of the Qumran community and its relevance for the study of the New Testament	Book	1999	BibTex Import on March 27, 2023	Add
Wealth in the Dead Sea Scrolls and in the Qumran Community	Book	2002	BibTex Import on March 27, 2023	Add

- 7. Review the results of the Imported Activity Counts, as well as possible duplicate publications.
  - a. In the Actions column, choose what to do with any duplicates.
  - b. Click Save.

More details on managing duplicates are available on the <u>Interfolio website</u>.

#### 8. Assign Activity Classifications

- a. The "My Tasks" area of your dashboard will prompt you to assign activity classifications to the imported scholarly works. Click the blue text.
- b. Select a citation to update by clicking the Add button.

* Indicates required field					
Book Type 🕜	Select		•		
CoAuthors/CoEditors Contributions					
Impact of Publication					
# of Undergrad CoAuthors ?					
Presentation Category ?	Select ·				
Quality of Press / Publisher ?					
Reject Percentage					
Type of Review 💡	Select	-			

<ul> <li>Schola</li> </ul>	rly Contributions and Creative	Production	5				😮 Help
	include all indicators of the quality of t are co-authors/editors or others who h on A.				,	. ,	
Search:							
Туре ^	Title ^	Outlet ^	Year Pub	Status ^	Term ^	Origin ^	Actions
Journal Publication	Introduction: The Dead Sea Scrolls in the Popular Imagination	Dead Sea Discoveries	2005	Completed/Published	Winter 2005	Manual	1 3 📕
Book	Wealth in the Dead Sea Scrolls and in the Qumran Community	Brill	2002	Completed/Published	Fall 2002	BibTeX	/ 0 🗖
Journal Publication	The Dead Sea Scrolls and the Hasmonean State	The Catholic Biblical Quarterly	2010	Completed/Published	Fall 2010	BibTeX	1 3 🗐
Journal Publication	The Disposition of Wealth in the "Damascus Document" Tradition	Revue de Qumr\^an	1999	Completed/Published	Fall 1999	BibTeX	/ 0 🗖
Journal Publication	Piecing Together the Past		1995	Completed/Published	Fall 1995	BibTeX	10
Add							

Status*	Completed/Published for Fall 1999 Manage Status
Туре	Journal Publication
Title*	The Disposition of Wealth in the "Damascus Document" Tradition
Journal*	Revue de Qurntinan
Year*	Journal Journal
Month / Season 🕜	
Volume	19
Number	1 (73)

c. Fill in any relevant fields, if you have this information or if your department requires it, and click **Save**. Do this for each citation.

#### 9. Edit Imported Citations

- a. Select "Activities" from the left sidebar navigation, under the Faculty180 header.
- b. Scroll down to Scholarly Contributions and Creative Productions, and click on the blue triangle to open the category.
- c. Check each entry for accuracy and correct errors or missing information by selecting the pencil (edit) icon next to each entry you would like to check.
- d. Correct the citations until you are finished with all imported entries. You can also manage the status of the publication from this page, changing when the article was published.